



Contents

Hose & Hose Assemblies	Couplings Fittings & Accessories	
- Air/Water4-6	- Air King™ Universal	15
- Oil, Chemical & General Purpose 7-10	- ASME Air Receiver Manifold	16
- Steam	- Hydrostatic Testers	17
- PTFE & Metal	- King Cable Hose Restraints	15
- Large Bore, Custom Built	- Cam & Groove	18-19
and Speciality14	- King Crimp System	20-21
	- Water Fitting Agri-lock	22
	- Crimp Machines	23
	- Quick Release Couplings	24-29
	- Clamps	30
This is an intereactive pdf. To go view a	- Boss Coupling System	31
product click on any of the items here. Any	- Swivel Joints	32
logo throughout the catalogue will take you back to this page.	- Valves	33-35





Petrochemical Life Cycle

Dixon Products for Safe & Reliable Fluid Transfer







TERMINAL

ROAD

RETAIL

Transportation & Overfill Prevention - Dixon Bayco™

- Petroleum Tanker Products	36
- API Fittings	.37-38
- Dry Disconnect Couplings	.39-40
- Safety Breakaway Couplings	41
- Fluid Management System	42
- FloTech™ Overfill Prevention	43

Fire Products - Dixon Powhatan

Permanently Attached Couplings - Holedall® System

- Frac Fittings	47
- Hammer Unions	48
- Internal/External Swage Couplings & Ferrules4	
- Rotary Hose Couplings	
- High Pressure Couplings	
- Rotary Drilling Hose Couplings	52
- Hookie Hook Stems & Ferrule	53
- Hookie Hook Hose Lifter	53
Technical Section	54-58



A101AS-T3 Black Anti-Static Air/Water Hose 20 bar to BS ISO 2878:2011



Application:	Extruded construction all rubber anti-static hose meeting the requirements of BS ISO 2878:2011 which replaces BS 2050:1978, with conductivity between liner and cover. It is used widely in the offshore oil and gas industry where maintenance using compressors and air driven plant and equipment in a spark free environment is crucial. Pressure and general construction standards to BS EN ISO 2398:2008 and the old BS5118/2:1975.
Size range:	¹ /4" - 1" (6mm - 25mm).
Working pressure:	20 bar (300psi), safety factor 3:1.
Lining:	Black synthetic rubber, oil mist resistant.
Reinforcement:	High strength textile yarn.
Cover:	Black synthetic rubber, ozone and weather resistant.
Temperature range:	-20°C to +80°C.

A101HP Black Air/Water Hose 20 bar



Application:	General purpose extruded construction all rubber black air/water hose. Suited to a variety of air and water applications in agriculture, construction, plant hire, civil engineering, mining and quarrying. Pressure and general construction standards to BS EN ISO 2398:2008 and the old BS5118/2:1975.
Size Range:	¹ /4" - 1" (6mm - 25mm).
Working pressure:	20 bar (300psi), safety factor 3:1.
Lining:	Black SBR rubber, oil mist resistant.
Reinforcement:	High strength textile yarn.
Cover:	Black SBR rubber, ozone and weather resistant.
Temperature range:	-20°C to +80°C.

RUBBER HOSES AVAILABLE IN A RANGE OF COLOURS – CONTACT THE SALES OFFICE FOR MORE INFORMATION



A102HP Yellow Air/Water Hose 20 bar



Application:	General purpose extruded construction all rubber yellow air/water hose. Suited to a variety of air and water applications in agriculture, construction, plant hire, civil engineering, mining and quarrying. Pressure and general construction standards to BS EN ISO 2398:2008 and the old BS5118/2:1975
Size Range:	¹ /2" - 1" (13mm - 25mm).
Working pressure:	20 bar (300psi), safety factor 3:1.
Lining:	Black SBR, oil mist resistant.
Reinforcement:	High strength textile yarn.
Cover:	Yellow SBR, ozone and weather resistant.
Temperature range:	-20°C to +80°C.

A190 Super Air/Water Hose 20 bar



Application:	High quality black or yellow air/water hose, mandrel construction. Suited to a variety of air and water applications in construction, plant hire, civil engineering, mining and quarrying where a more robust, durable hose is required. Pressure and general construction standards to BS EN ISO 2398:2008 and the old BS5118/2:1975.
Size Range:	¹ /2" - 3" (13mm - 76mm).
Working pressure:	20 bar (300psi), safety factor 3:1.
Lining:	Black SBR, oil mist resistant.
Reinforcement:	High strength textile yarn.
Cover:	Black or yellow SBR, ozone and weather resistant.
Temperature range:	-35°C to +80°C.

A210 Water Suction and Delivery Hose 10 bar



Application:	General heavy-duty suction and discharge of water and mild water borne slurries. Commonly used on centrifugal and diaphragm pumps throughout a wide range of industries. Can be used with waste water with 5-10 pH.
Size Range:	1 ¹ / ₂ " - 6" (38mm - 152mm).
Working pressure:	10 bar (150psi), safety factor 3:1. Vacuum 1 bar.
Lining:	Black SBR.
Reinforcement:	High strength textile yarn and high tensile carbon steel helix.
Cover:	Black SBR, ozone and weather resistant.
Temperature range:	-35°C to +80°C.

FOR INSTALLATION AND SAFETY GUIDELINES REFER TO THE TECHNICAL SECTION
OF THE DIXON HOSE AND COUPLING DIRECTORY




Irribulk M Green Spiral PVC Suction and Delivery Hose



Application:	Medium duty spiral pvc hose used in agriculture, construction, plant hire, and water utilities etc. for the suction and delivery of water, slurries, grain, animal feed and other solids whether on plant or tankers. Can also be used on diluted chemicals.
Size Range:	1" - 6" (25mm - 152mm).
Working pressure:	8 bar (116psi) to 3.3 bar (48psi). Safety factor 3:1 and vacuum 0.78 bar to 0.60 bar depending on bore size. Ratings @ 23°C, +/- 2°C.
Construction:	Olive green soft pvc with embedded shock resistant semi-rigid white pvc spiral helix.
Temperature range:	-15°C to + 60°C.

Delvac Green Tinted Spiral PVC Suction and Delivery Hose



Application:	This lighter duty spiral pvc hose is used in agriculture, construction, plant hire, and water utilities etc. for the light suction and delivery of water, slurries whether on plant or tankers. Can also be used on diluted chemicals.
Size Range:	³ /4" - 6" (19mm - 152mm).
Working pressure:	9 bar (130psi) to 6 bar (87psi). Safety factor 3:1 and vacuum 0.70 bar. Ratings @ 23°C, +/- 2°C.
Construction:	Transparent green soft pvc with embedded shock resistant semi-rigid white pvc spiral helix.
Temperature range:	-15°C to + 60°C.

PREMflex Super Elastic Spiral PVC Suction and Delivery Hose



Application:	This premium quality medium duty super elastic (MDSE) spiral pvc hose is suitable for most suction and delivery applications in conveying chemical solutions, abrasive slurries and solids such as grain, animal feeds and small aggregate. Provides exceptional low temperature flexibility and low friction/abrasion when dragged across surfaces.
Size Range:	1 ¹ /2" - 6" (38mm - 152mm).
Working pressure:	5.3 bar (77psi) to 3.3 bar (48psi). Safety factor 3:1 and vacuum 0.90 bar. Ratings @ 23°C, +/- 2°C.
Construction:	Grey specially compounded super elastic pvc with semi embedded rigid blue pvc spiral helix.
Temperature range:	-25°C to + 65°C.



A430 - Oil Suction and Delivery Hose 10 bar



Application:	Designed for suction and discharge use on various petroleum products with upto 50% aromatic content, whether in plant or on tankers. Is suitable for handling unleaded fuels and hydraulic oils in return lines and wet diesel exhaust.
Size Range:	³ /4" - 6" (19mm - 152mm).
Working pressure:	10 bar (150psi), safety factor 3:1. Vacuum I bar.
Lining:	Black NBR for 50% aromatics.
Reinforcement:	High strength textile yarn, high tensile carbon steel helix and copper anti-static wire.
Cover:	Black CR oil, ozone and weather resistant.
Temperature range: -	-30°C to +80°C.

Heavy Duty A400EU Heavy Duty Oil, Mud & Seawater Hose 20 Bar



Application:	Designed for suction and discharge use on various petroleum products with upto 50% aromatic content. Also suited to handling seawater, mud and general offshore applications and bunkering.
Size Range:	3" - 8" (76mm - 203mm).
Working pressure:	20 bar (300psi), safety factor 4:1. Vacuum 0.90 bar to 0.70 bar depending on bore size.
Lining:	Black NBR for 50% aromatics.
Reinforcement:	High strength textile yarn, high tensile carbon steel.
Cover:	Black CR oil, ozone and weather resistant.
Temperature range: -	-30°C to +80°C.

A104 Red Multi-Purpose Non-Conductive Hose



Application:	Multi-purpose hose suitable for use in steel works, foundries, auto plants, general engineering and construction for conveying and de-canting a broad range of oils, greases and solvents (OGS). If in doubt on compatibility of solvents please refer to the Dixon sales office.
Size Range:	¹ /4" - 2" (6mm - 51mm)
Working pressure:	20 bar (300psi) to 14 bar (200psi) depending on.
Lining:	Black NBR.
Reinforcement:	High strength textile yarn.
Cover:	Red nitrile blend, oil, solvent, abrasion and ozone resistant.
Temperature range:	-20°C to +100°C.

FOR INSTALLATION AND SAFETY GUIDELINES REFER TO THE TECHNICAL SECTION
OF THE DIXON HOSE AND COUPLING DIRECTORY



A901 (GG) Composite Oil Hose 14 bar



Application:	This anti-static composite hose is designed for suction and discharge use on plant or road/rail tankers with a wide range of hydrocarbons where 100% aromatic resistance is required. The hose construction is exceptionally lightweight and flexible for ease of handling yet remains robust, hardwearing and cost effective. Hose and assembling specification in accordance with BS EN 13765: 2010. Electrically resistant to less than 10 ohms, as required by BS 5842: 1980 clause 6.2.
Size Range:	1" - 4" (25mm - 100mm).
Working pressure:	14 bar (203 psi), safety factor 4:1. Vacuum 0.90 bar.
Hose construction:	Polypropylene and Polyethylene films and fabrics with black weather-proof and abrasion resistant outer cover wrapped and tensioned between internal and external wire spirals. Inner and outer wire spiral, galvanised carbon steel (GG).
Temperature range:	-30°C to +80°C.

A906 (PG) Composite Chemical Hose 14 bar

Application:



	suction and discharge use on plant or road/rail tankers with a wide range of chemicals. The hose construction is exceptionally lightweight and flexible for ease of handling yet remains robust, hardwearing and cost effective.
	Hose and assembling specification in accordance with BS EN 13765: 2010.
	Electrically resistant to less than 10 ohms, as required by BS 5842: 1980 clause 6.2.
Size Range:	1" - 4" (25mm - 100mm).
Working pressure:	14 bar (203 psi), safety factor 4:1. Vacuum 0.90 bar.
Hose construction:	Polypropylene and polyethylene films and fabrics with grey weather-proof and abrasion resistant outer cover wrapped and tensioned between internal and external wire spirals. Inner wire spiral, polypropylene coated mild steel (P), outer wire spiral galvanised carbon steel (G).
	Other wire combinations available are.
	A906PS (P = polypropylene coated carbon steel internal wire, S = stainless steel external wire with green marker stripe to denote stainless steel external wire.
Temperature range:	-30°C to +80°C.

This anti-static composite hose is designed for



A911 (SG) Composite PTFE Chemical Hose 14 bar



Application:	This anti-static PTFE lined composite hose is designed for suction and discharge use on plant or road/rail tankers with a wide range of aggressive chemicals or foods. The hose construction is exceptionally lightweight and flexible for ease of handling yet remains robust, hardwearing and cost effective. Hose and assembling specification in accordance with BS EN 13765: 2010. Electrically resistant to less than 10 ohms, as required by BS 5842: 1980 clause 6.2.
Working pressure:	14 bar (203 psi), safety factor 4:1. Vacuum 0.90 bar.
Hose construction:	PTFE lined with polypropylene and polyethylene films and fabrics with red weather-proof and abrasion resistant outer cover wrapped and tensioned between internal and external wire spirals. Internal wire spiral, stainless steel (S), external wire spiral, galvanised carbon steel (G).
	Other wire combinations available are.
	A911SS (S = stainless steel internal and external wires) with green marker stripe to denote stainless steel external wire.
Temperature range:	-30°C to +115°C.

Baku Oil Blue Spiral PVC Suction and Delivery Hose



Application:	Suitable for light suction and delivery of fuel oils with a low aromatic whether used in applications on plant or tankers. These include lubricating oils, hydraulic oils, diesel, kerosene, white spirit and other petroleum derivatives.
Size Range:	1" - 6" (25mm -152mm).
Working pressure:	9.7 bar (140psi) to 2 bar (29psi). Safety factor 3:1. Vacuum 0.88 bar to 0.78 bar depending on bore size. Ratings @ 23°C, +/- 2°C.
Construction:	Blue soft nitrided pvc with embedded shock resistant semi-rigid white pvc spiral helix.
Temperature range:	-15°C to + 60°C.

FOR INSTALLATION AND SAFETY GUIDELINES REFER TO THE TECHNICAL SECTION OF THE DIXON HOSE AND COUPLING DIRECTORY



A410 UHMWPE Chemical Suction and Delivery Hose 10 bar



	Application:	Designed for suction and discharge use on a wide range of chemicals and acids on plant or road/rail tanker.
	Size Range:	³ /4" - 4" (19mm -102mm).
,	Working pressure:	10 bar (150psi), safety factor 4:1. Vacuum 0.93 bar.
	Lining:	Black ultra high molecular weight polyethylene (UHMWPE).
	Reinforcement:	High strength textile yarn, high tensile carbon steel helix and copper anti-static wires.
	Cover:	Blue EPDM chemical ozone and weather resistant.
	Temperature range:	-35°C to +100°C. For short periods UHMWPE can also resist steam up to 130°C, but please note it has a melting temperature of 135°C. IF IN DOUBT PLEASE CONSULT OUR SALES OFFICE.

A230 - Red Steam Hose to BS5342:1986: A2 18 bar



Application:	Steam hose for handling SUPERHEATED STEAM and manufactured in accordance with BS5342:1986:A2. Widely used in petrochemical plants/refineries for maintenance and pipe insulation during freezing weather conditions. Avoid excessive contamination with oil
Size Range:	¹ /2" - 2" (13mm -51mm).
Working pressure:	18 bar (261 psi). Safety factor 10:1.
Lining:	Extruded black EPDM.
Reinforcement:	High tensile brass coated stranded steel wire.
Cover:	Red EPDM, pin pricked.
Temperature range:	-20°C to + 210°C and intermittent to 232°C.

Email: sales@dixoneurope.co.uk

STEAM IS DANGEROUS.

WE STRONGLY RECOMMEND THE USE OF GENUINE DIXON BOSS STEAM COUPLINGS & CLAMPS.

DO NOT COMPROMISE SAFETY.



Flexible Convoluted & Smooth Bore PTFE


The Dixon range of smooth and convoluted PTFE hose and hose assemblies are available from 1/4 inch through to 1 inch and 3/8 inch to 4 inch respectively.

San-flon meets the FDA (the U.S. Federal Food & Drug Administration) regulations governing the use of articles, or components of articles, for use in contact with food. FDA regulation compliant parts are - 21 CFR 177.1550, 21 CFR 177.1520, 21 CFR 177.2600, 21 CFR 175.300, 21 CFR 175.105, 21 CFR 176.170, 21 CFR 176.180. It is also recognised by the standards as regulated by the U.S. Pharmacopeia Class VI and has material approval by WRAS (Water Regulations Advisory Scheme), meeting the requirements of BS 6920-1:2000. Suitability of nonmetallic products for use in contact with water intended for human consumption with regard to their effect on the quality of the water.

San-flon Hose is available as virgin convoluted or smooth bore PTFE or with a covering. A range of outer coverings including metallic, glass fibre and polymer braid are available. Bounce Ring Protectors and Spiral Guards can be fitted.

San-flon - smooth bore	
Description	Smooth white virgin PTFE, with AISI 304S15 stainless steel wire overbraid.
Size range:	1/4" to 1" (6mm to 25mm).
Pressure range:	1/4"/6mm = 241 bar (3495 psi), 1"/25mm = 69 bar (1000 psi).
Temperature range:	-60°C to 260°C.

San-flon - convoluted bore	
Description:	Convoluted standard wall white virgin PTFE, with AISI 304S15 stainless steel wire overbraid.
Size range:	3/8" to 4" (9mm to 102mm).
Pressure range:	3/6"/9mm = 138 bar (2000 psi), 4"/102mm = 15 bar (217 psi).
Temperature range:	-60°C to 260°C.



All hoses are tested 150 p.s.i air under water and can be supplied with a wide range of certification if required.

We can also make your specialist requirements such as heat traced and duplex assemblies.

Antistatic liners are available for when electrically resistive fluids are being transferred at high flow rates.

Also available with:

- Polymer overbraid
- Secial glass fibre or rubber covers
- Grade 304 stainless steel reinforcing wire for improved flexibility and resistance to vacuum
- Carbon black antistatic liners to BS5958 Part 2, 1991, resistivity <1080hm when electrically resistive fluids are being transferred at high flow rates. Carbon black to FDA requirement 21.CFR 178.3297 and European Commission 2007/19/EC
- Specially flared or tafted ends can be manufactured so that wetted parts of the hose are not in contact with metal to avoid corrosion or contamination
- For protection, bounce rings and spiral guard can be applied
- Heat traced and duplex assemblies when viscous product has to be kept at a constant temperature

Standard End Connections











PTFE SWAGED FEMALE

All hoses are tested 150 p.s.i air under water and can be supplied with a wide range of certification if required. Assemblies are available with a wide range of end fittings.

> FOR INSTALLATION AND SAFETY GUIDELINES REFER TO THE TECHNICAL SECTION OF THE DIXON HOSE AND COUPLING DIRECTORY



Metallic Hose

The Dixon range of stainless steel flexible corrugated metallic hose meets the requirements of class 1 of the EN ISO 10380 standard. Assemblies are manufactured in-house and under pinned by a traceable Quality System in accordance with BSEN ISO 9001:2008 and compliant with PED/97/23/EC.

These hoses are capable of performing under exacting working conditions and in harsh environments, at extremes of temperature -273°C to + 600 deg C, conveying abroad range of liquids or gasses. Typical features are high physical strength, resistance to penetration or damage, good resistance to corrosion, fire resistance, great flexibility, high pressures and long life when correctly installed.



Adflex

Description:	Corrugated flexible metal hose which meets the requirements of class 1 of the EN ISO 10380 standard. Manufactured into assemblies using a wide range of fittings.
Corrugated hose:	AISI: 321 DIN: 1.4541 EN: X6 Cr Ni Ti 18-10, AISI: 316L DIN: 1.4404 EN: X2 Cr Ni Mo 17-12-2.
Braid:	AISI: 304 DIN: 1.4031 EN: X5 Cr Ni 18-10.
Size range:	1/4" to 12" (6mm to 300mm).
Pressure range:	1/4"/6mm = 100 bar (1450 psi), 12"/300mm = 5 bar (72 psi). Based on one braid.
Temperature range:	-273°C to 600°C.

De-rating factors may apply for elevated temperature applications.

Also available without overbraid as flexible tube only, but working pressures are significantly reduced.

Suparflex

Description:	Corrugated highly flexible metal hose with close pitch annular corrugations, obtained by hydroforming flexible hose, meeting the requirement of the class 1 of the EN ISO 10380 standard. Manufactured into assemblies using a wide range of fittings.	
Corrugated hose:	AISI: 316L DIN: 1.4404 EN: X2 Cr Ni Mo 17-12-2. AISI: 321 DIN: 1.4541 EN: X6 Cr Ni Ti 18-10.	
Braid:	AISI: 304 DIN: 1.4031 EN: X5 Cr Ni 18-10.	
Size range:	1/4" to 6" (6mm to 150mm).	
Pressure range:	1/4"/6mm = 140 bar (2030 psi), 6"/150mm = 11 bar (160 psi). Based on one braid.	
Temperature range:	-273°C to 600°C.	

De-rating factors may apply for elevated temperature applications.

Also available without overbraid as flexible tube only, but working pressures are significantly reduced.



Hyparflex

Description:	Exceptionally flexible corrugated metal hose with close pitch annular corrugations, obtained by hydroforming flexible hose meeting the requirement of the class 1 of the EN ISO 10380 standard. Manufactured into assemblies using a wide range of fittings.
Corrugated hose:	AISI: 316L DIN: 1.4404 EN: X2 Cr Ni Mo 17-12-2. AISI: 321 DIN: 1.4541 EN: X6 Cr Ni Ti 18-10.
Braid:	AISI: 304 DIN: 1.4301 EN: X5 Cr Ni 18-10.
Size range:	1/4" to 6" (6mm to 150mm).
Pressure range:	1/4"/6mm = 150 bar (2175 psi), 6"/150mm = 11 bar (160 psi). Based on one braid.
Temperature range:	-273°C to 600°C.

De-rating factors may apply for elevated temperature applications.

Also available without overbraid as flexible tube only, but working pressures are significantly reduced.

HP/THP

Description:	Corrugated flexible hose assembly, high pressure (HP-1 Braid) and very high pressure (THP-2 Braids) with close pitch annular corrugations, obtained by hydroforming. Meets the requirement of the class 1 of the EN ISO 10380 standard.
Corrugated hose:	AISI: 316L DIN: 1.4404 EN: X2 Cr Ni Mo 17-12-2. AISI: 321 DIN: 1.4541 EN: X6 Cr Ni Ti 18-10.
Braid:	AISI: 304 DIN: 1.4031 EN: X5 Cr Ni 18-10.
Size range:	1/4" to 4" (6mm to 100mm).
Pressure range:	1/4"/6mm = 255 bar (3698 psi), 4"/100mm = 45 bar (653 psi). Based on one braid.
Temperature range:	-273°C to 600°C.

De-rating factors may apply for elevated temperature applications.

FOR INSTALLATION AND SAFETY GUIDELINES REFER TO THE TECHNICAL SECTION OF THE DIXON HOSE AND COUPLING DIRECTORY



Dixon BulkStream™ Large Bore Suction & Delivery Hose

Custom built, specially made to order rubber hose and assemblies.

This special range of what are often referred to as hand-built hoses generally facilitates features or specifications to a hose that is unique to a customers application or duty, providing reliability of service, longevity of life, cost effectiveness and adds to a safer working environment.

Typical applications and duties are conveying edible and non-edible liquids and abrasive media whether in a dry or water borne. These include fuels, oils, diesel, sea water, drill water, water, mud pump, chemicals, dry powders, sand, animal feed, grain, flour, cement, gravel, barytes etc.

Hoses used at dockside or ship to ship often are often specified to BS EN1765: 2004 for the transfer of all grades of petroleum products including crude oils and other liquid petroleum products with a maximum aromatics content of 40%. For higher aromatic content up to 100% Viton® is available.

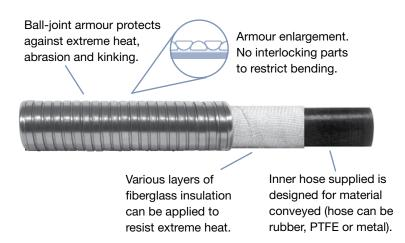
A wide range of rubber compounds, hose constructions, cover types/finishes terminations, couplings and hose & coupling security is available.





GSM Ball-Joint Armoured Hose

Applications:	A combination of insulation and GSM exclusive ball-joint armour protects hose from extreme heat, flame, abrasion, molten splash and kinking.
Features:	 GSM armour is applied directly over two wraps of insulation, leaving no gap between the armour and the hose
	• The insulation and armour are applied under controlled tension resulting in an integrated union of armour to the hose OD
	 The armour can be placed around an existing hose or a hose supplied by Dixon Specialty Products
Materials:	Galvanised steel or stainless steel.
Sizes:	Available in ¼" - 12".

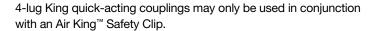




Air King™ Universal Couplings

AIR HOSE COUPLINGS – This form of energy can be one of the most dangerous because it is used in so many applications and when mishandled, can have more serious results than fluids. Air, as a gas, is compressible (fluids press only against hose or vessel walls and lose little volume under pressure). When pressurised air releases suddenly, it does so with explosive force and can cause rapid hose whip, which can do serious physical harmto personnel or damage to nearby objects. This is why the selection of proper hose and couplings for air-lines is so important, along with their proper installation and maintenance. Never take for granted that a coupling is installed properly or a clamp fully tightened on an air hose – check it regularly and use safety devices (see King Cable Hose Restraint Section).

Air King[™] universal couplings can be recommended for 10 bar (150psi) working pressure at ambient temperature (21°C / 70°F). It is recommended that an Air King[™] safety clip or wire restrainer is used to avoid accidental disconnection. Also a King cable should be standard practice on the supply end of the hose. Boss or Air King[™] interlocking type bolt clamps should be used and both components of an Air King[™] assembly should be Dixon products standard Air King[™] fittings are fitted with AWR4 washers. Air King[™] is also available to meet MIL spec. WWC-633D.



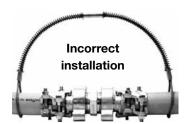


Note: Air King™ is for Air and Water service only. NEVER use any "Air King™" for STEAM SERVICE.

King Safety Cable Hose Restraint

When hose, couplings or clamps fail, or there is an accidental separation of the assembly, Dixon King Cable Hose Restraints minimise damage to equipment and injuries to personnel. Dixon King Cable Hose Restraints reaches across the hose fittings to provide standby safety for hose.

Spring-loaded loops in the cable ends open easily to pass over the couplings for a firm grip on the hose. Thoroughly tested with years of service. A positive safeguard for air hose connections – helps you to meet today's safety standards.



Correct Installation



Features:

- · hose-to-hose or hose-to-rigid outlet
- King cable is the low cost answer to eliminate injuries caused by broken air
- hose connections
- highly resistant to rust and corrosion
- no tools needed easy to install and remove
- maximum working pressure: 200 PSI

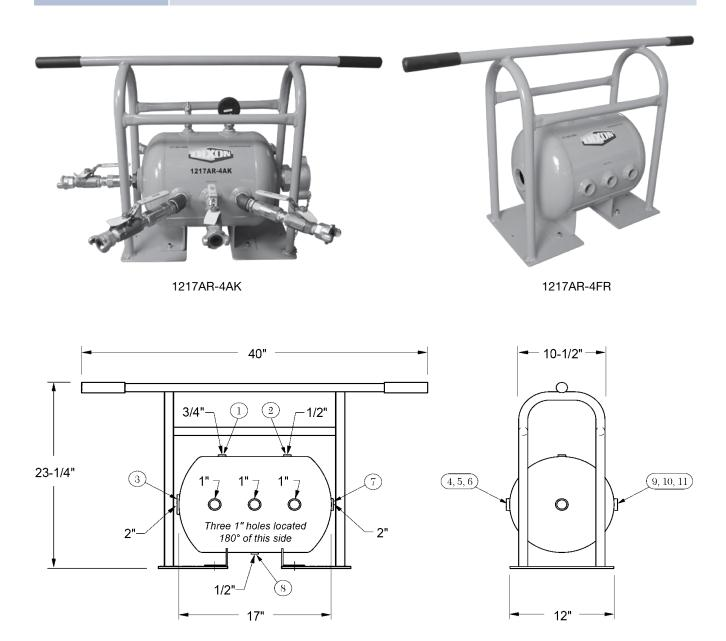
FOR INSTALLATION AND SAFETY GUIDELINES REFER TO THE TECHNICAL SECTION
OF THE DIXON HOSE AND COUPLING DIRECTORY



ASME Air Receiver Manifold

Features:

- Built to ASME Code, National Board registered
- 7 gallon capacity
- All openings are female NPT thread
- Conforms to OSHA standards 1910.169 and 1926.306
- Painted safety orange
- 200 PSI working pressure





Hand Hydrotest Pump

Features:

Features:



		 stainless steel 	piston	. aluminium	boo
--	--	-------------------------------------	--------	-------------	-----

- designed for use in testing pipe lines, pressure tanks and pressure vessels
- · uses efficient and long lasting check valves
- cylinder displacement: 1.37 cubic inches
- 0-1000 PSI pressure gauge, 10' pressure hose and quick disconnect coupler included
- piston: 7/8" with 2" stroke

INLET NPT	OUTLET NPT	WORKING PRESSURE PSI
1/2"	1/2"	1000

Hydrostatic Test Pumps



A safe, cost effective pump to test hose before putting it into service.

	1 2	GPN	/I fill	rate

- test pressure: 200 to 2000 PSI
- suction strainer keeps dirt out of pump
- · high pressure test gauge
- 115v motor
- 2 ft. power cord
- easy to use, portable

ELECTRIC DESCRIPTION Electric test pump



Features: • 5.5 GPM fill rate

- test pressure: 0 to 1500 PSI
- stainless interior
- air gauge for quick, easy adjustment of maximum test pressure
- high pressure test gauge
- filter/regulator for clean, dry air to ensure long life of unit
- on off valve for air input
- 15 ft. of hose included
- easy to use, portable
- Use of coalescing filter and water filter recommended for prolonged life.

PN	IEU	MA [*]	TIC

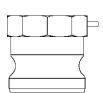
DESCRIPTION

Pneumatic test pump

FOR INSTALLATION AND SAFETY GUIDELINES REFER TO THE TECHNICAL SECTION OF THE DIXON HOSE AND COUPLING DIRECTORY

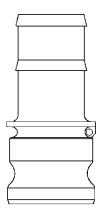


Cam & Groove Type Line Drawings



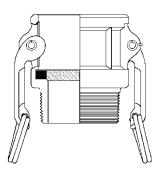
Type A

(male adapter x female NPT/BSP)



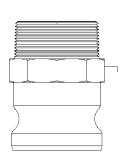
Type E

(male adapter x hose shank)



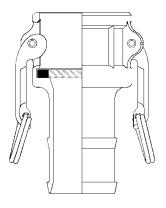
Type B

(female adapter x male NPT/BSP)



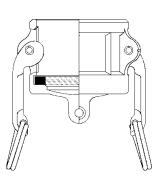
Type F

(male adapter x male NPT/BSP)



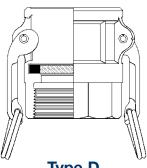
Type C

(female coupler x hose shank)



Type DC*

(dust cap)



Type D

(female coupler x female NPT/BSP)



Type DP*

(dust plug)

Note: Line drawings are representative of the Dixon line of cam and groove.

* Dust caps and dust plugs are not to be used in pressure applications for safety and environmental reasons.

WARNING:

Under no circumstances should cam and groove couplings be used for compressed air or steam service!



All "Dixon", "Andrews", "Boss-Lock" and "EZ Boss-Lock" Cam & Groove couplers and adapters are produced to interchange with all product produced to A-A-59326B.

No standard exists for $^{1}/_{2}$ ", 5" and 8" fittings, and generally these sizes do not interchange with other manufacturers.

"Andrews" and "Boss-Lock" Cam and Groove Couplings do not interchange in the 8" size. (8" "Andrews" design has 4 cam arms).

DIN Standard Cam & Groove Couplers are produced in accordance with BS EN 14420-7:2004 (formally DIN2828).

Dixon High Pressure couplings will interchange dimensionally with both A-A-59326B and BS EN 14420-7:2004. Couplings for Rubber Hose are available to special order.

Dust Caps and Dust Plugs are **NOT** to be used in pressure applications for safety and environmental reasons.

Threads:

Male threads are either BSPT in accordance with BS21/DIN 2999 or NPT in accordance with ANSI/ASME B1.20.1

Female threads are either BSP PL. in accordance with BS2779/DIN ISO 228 or NPT in accordance with ANSI/ASME B1.20.1

PRESSURE RATINGS FOR A-A-59326B COUPLINGS							
SIZE	0.5in DN15	0.75in-2in DN20-DN50	2.5in DN65	3in DN80	4in DN100	5in and 6in DN125-DN150	8in DN200
A-A-59326B BSEN14420	150 psi	250 psi 10 Bar	150 psi 10 Bar	125 psi 10 Bar	100 psi 9.6 Bar	75 psi	50 psi

Pressure Ratings for Dixon High Pressure Cam & Groove Couplings – 60 Bar all sizes with the exception of 2.5" x 2" Coupler (HPCG65BSPF) which is 100 bar/1450 psi.

Pressure Ratings for Polypropylene Cam & Groove - 100 psi/7 Bar.

Note: All pressure recommendations are based on mating couplings at ambient temperature 21°C (70°F).

Types:

Andrews / Dixon



Boss Lock



EZ Boss Lock



FOR INSTALLATION AND SAFETY GUIDELINES REFER TO THE TECHNICAL SECTION OF THE DIXON HOSE AND COUPLING DIRECTORY



King Crimp EZ Boss-Lock Type C Couplers



RC300EZCR

A

Not recommended for compressed gas, air or steam

Applications:	A premium fitting suitable for chemical and slurry transfer, bottom unloading rail cars and the transfer of crude oil and by products among other petrochemical applications.
Features:	 When used with King crimp sleeves and ferrules, creates assembly reliability
	 Positive lock handles - prevent accidental uncoupling
	Handles lock automatically when closed
	Handles available in forged brass or investment cast stainless steel to meet chemical requirements
Material:	316 stainless steel.
Sizes:	Available in 1"- 6".

King Crimp Type C Couplers and Adapters





300-C-EC-AL 300-E-EC-SS

A

Not recommended for compressed gas, air or steam

Applications:	A premium fitting suitable for chemical and slurry transfer, bottom unloading rail cars and the transfer of crude oil and by products among other petrochemical applications.
Features:	 When used with king crimp sleeves and ferrules, creates assembly reliability Handles offered in forged brass or investment cast
	stainless steel to meet chemical requirements • Global King crimp fittings are made in the USA
Materials:	Aluminium, brass or 316 stainless steel.
Sizes:	Available in 1"- 6".

King Crimp King Combination Nipples



RSTV10CS





Applications:	A premium fitting suitable for chemical and slurry transfer, bottom unloading rail cars and the transfer of crude oil and by products among other petrochemical applications.
Features:	 Recommended for low-pressure discharge and suction service
	Working pressure varies with size consult the factory for recommendations
	 Available in combinations including male NPT, beveled and grooved
Materials:	Plated carbon steel or 316 stainless steel.
Sizes:	Available in 1"- 6".

Email: sales@dixoneurope.co.uk

SAFETY ALERT

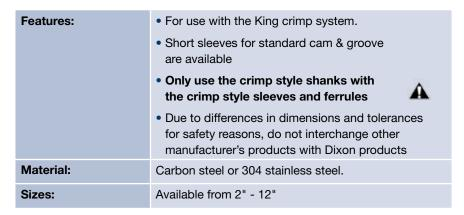
Only use the crimp style shanks with the crimp style sleeves and ferrules.

Due to differences in dimensions and tolerances for safety reasons, DO NOT interchange other manufacturer's products with Dixon products.



King Crimp Sleeves





Hose Ranges				
Hose ID:	Hose OD (mm):			
1"	30.56 to 31.75			
1½"	41.67 to 60.33			
2"	55.96 to 74.61			
3"	81.36 to 106.36			
4"	106.76 to 131.76			
6"	160.73 to 188.91			
8"	222.25 to 247.65			

Crimp Style Ferrules



Features:	 For use with the King crimp system Short sleeves for standard cam & groove are available Only use the crimp style shanks with the crimp style sleeves and ferrules
	 Due to differences in dimensions and tolerances for safety reasons, do not interchange other manufacturer's products with Dixon products
Material:	Carbon steel or 304 stainless steel.
Sizes:	Available from 2" - 12"

Hose Ranges	
Hose ID:	Hose OD (mm):
1" 1½" 2" 3" 4" 6"	30.56 to 31.75 41.67 to 60.33 55.96 to 74.61 81.36 to 106.36 106.76 to 131.76 160.73 to 188.91

FOR INSTALLATION AND SAFETY GUIDELINES REFER TO THE TECHNICAL SECTION
OF THE DIXON HOSE AND COUPLING DIRECTORY



Agri-lock Quick Connect Fittings



male x hose shank



female x hose shank



male x female 45° with gasket

Applications: Used in the transfer of crude oil, drilling mud, brine water and other liquids used in various oilfield applications Features: • Hot dipped galvanised quick connect fittings have a double pin locking lever for smooth closing action • Each coupler is equipped with a safety pin to prevent accidental openings • Available configurations include 45° and 90° elbows, ASA flange, hose shank, NPT, butt-weld, plugs and gaskets. Also available in extra long • These fittings are not recommended for chemicals or any hazardous type materials where the possibility of leakage would result in health or environmental concerns consult the factory for recommendations Material: Galvanised steel. Sizes: Available from 2" - 12".		
have a double pin locking lever for smooth closing action • Each coupler is equipped with a safety pin to prevent accidental openings • Available configurations include 45° and 90° elbows, ASA flange, hose shank, NPT, butt-weld, plugs and gaskets. Also available in extra long • These fittings are not recommended for chemicals or any hazardous type materials where the possibility of leakage would result in health or environmental concerns consult the factory for recommendations Material: Galvanised steel.	Applications:	brine water and other liquids used in various
to prevent accidental openings • Available configurations include 45° and 90° elbows, ASA flange, hose shank, NPT, butt-weld, plugs and gaskets. Also available in extra long • These fittings are not recommended for chemicals or any hazardous type materials where the possibility of leakage would result in health or environmental concerns consult the factory for recommendations Material: Galvanised steel.	Features:	have a double pin locking lever for smooth
ASA flange, hose shank, NPT, butt-weld, plugs and gaskets. Also available in extra long • These fittings are not recommended for chemicals or any hazardous type materials where the possibility of leakage would result in health or environmental concerns consult the factory for recommendations Material: Galvanised steel.		
chemicals or any hazardous type materials where the possibility of leakage would result in health or environmental concerns consult the factory for recommendations Material: Galvanised steel.		
		chemicals or any hazardous type materials where the possibility of leakage would result in health or environmental concerns consult
Sizes: Available from 2" - 12".	Material:	Galvanised steel.
	Sizes:	Available from 2" - 12" .



Crimp & Swage Machines

4" - 10" Crimp machines available







20 - 350 ton swaging machines available



FOR INSTALLATION AND SAFETY GUIDELINES REFER TO THE TECHNICAL SECTION OF THE DIXON HOSE AND COUPLING DIRECTORY



Quick Release Couplings

WS Series (High Pressure Wingstyle)



Applications:	Extensively used in oilfield and off shore oil rig applications where higher pressures may be present.
Features:	 Sleeve is cast using a unique process that provides improved surface finishes, tighter tolerance control and excellent repeatability
	 Heavy duty hammer lugs are designed to provide optimum durability during connection and disconnection
	 Seals are easily field replaceable, including the valve seal, which can be replaced without replacing the whole valve
	 Comply with applicable Det Norske Veritas North Sea standards for coupling applications
Materials:	Coupler and nipple: steel, 316 stainless. Dust plug and cap: Aluminium body with stainless steel bead chain.
Sizes:	Available in 3/4", 1", 11/4", 11/2" and 2".

WS Series (High Pressure Wingstyle - Blowout Prevention Model (BOP))



Designed for Oil Platforms - hydraulic supply lines, pipe spinners, top drivers.
Construction and offshore - supply reels, platform jacks, hydraulic hammers.
 5000psi working pressure for steel, 3000 psi working pressure for 316 stainless
Blowout prevention safety coupling for oil platform BOP systems
Truncated threads to avoid drop damage
One piece shell cast sleeve with heavy duty wings
 Housed main valve to improve seal integrity during pressure connection and disconnection
High Tensile steel and 316 Stainless Steel.
Seal material options - FKM,EPDM,Silicone, Kalrez and Nitrile.
Thread sizes available, 3/4 to 2".
Det Norske Vertias (DNV) Compliance for coupling applications.
Lloyds Certificate NAO 0601041/1 API 16D BOP service (700 degC flame for 5 minutes).



K Series (ISO7241 Series A Interchange)



Application:	One of the most popular hydraulic coupling styles worldwide, a general purpose double shut-off used to connect hydraulic tools.
Features:	 Couplers and nipples comply with ISO7241 Series A
	 Couplers have a high concentration of locking balls to reduce incidents of brinelling during operation
	 Heavy duty knurled sleeves are designed to resist brinelling (to create round indentations in a metal surface) and maximise performance under impulse conditions
	Wide variety of thread configurations maximise compatibility in a variety of applications
Materials:	Coupler and nipple: steel
	Dust plug and cap: elastomer body and lanyard.
Sizes:	Available in $\frac{1}{4}$ ", $\frac{3}{8}$ ", $\frac{1}{2}$ ", $\frac{3}{4}$ ", 1", $\frac{1}{4}$ ", $\frac{1}{2}$ " and 2"

H Series (ISO7241 Series B Interchange)



Application:	Double shut-off coupling used in a wide variety of hydraulic applications where fluid transfer lines need to be connected and disconnected with minimal fluid loss.
Features:	 Couplers and nipples comply with ISO7241, Series B
	 Wide variety of body and seal materials and thread configurations maximise compatibility in a variety of applications
	 Large diameter heavy duty knurled sleeves are designed to resist brinelling and maximise performance under impulse conditions
	Not recommended for BOP (blow out prevention) systems
Material:	Coupler and nipple: steel, brass, 303 stainless, 316 stainless.
Sizes:	Available in $\frac{1}{8}$ ", $\frac{1}{4}$ ", $\frac{3}{8}$ ", $\frac{1}{2}$ ", $\frac{3}{4}$ ", 1", $\frac{11}{4}$ " and $\frac{11}{2}$ "

FOR INSTALLATION AND SAFETY GUIDELINES REFER TO THE TECHNICAL SECTION
OF THE DIXON HOSE AND COUPLING DIRECTORY



HT Series (ISO16028 Flushface Interchange)



Application:	No-spill flush face design eliminates air inclusion during connection on various hydraulic tools and other hydraulic systems.
Features:	 Patented coupler-stem retention system provides optimum performance during surge flow, burst and impulse pressure
	 Couplers have a high concentration of locking balls to reduce incidents of brinelling during operation.
	 Couplings designed to exceed 1,000,000 cycles during impulse testing, making them ideal for hammers
	 Heavy duty grooved sleeves are versatile, rugged and ideal for bulkhead mounting
	 Wide selection of seal and body materials provides optimum versatility in a variety of applications
Materials:	Coupler and nipple: steel, 316 stainless.
	Dust cap: elastomer body and lanyard.
Sizes:	Available in $\frac{3}{8}$ ", $\frac{1}{2}$ ", $\frac{5}{8}$ ", $\frac{3}{4}$ " and 1".

VEP Series (High Pressure Threaded Flushface)



Application:	Used in a variety of drilling rig applications and hydraulic power units where the ability to connect and disconnect under pressure is necessary.
Features:	No spill, threaded, flush face design
	Connectable under pressure
	 Patented valve retention system minimised pressure drop and maximises disconnected pressure performance
	Interchangeable with Stucchi VEP-Series
	Corrosion resistant
Material:	ROHS compliant Trivalent chrome plated steel.
Sizes:	Available in ¼", 3%", ½", 3¼", 1", 1¼, 1½" and 2".



ST Series (Snap-tite® 71 Interchange)



Application:	Use in hydraulic applications where a no-spill coupling with higher working pressures and toughness is required.
Features:	Heavy duty grooved sleeves provide bulkhead mounting options and reduce instances of brinelling
	 Designed to exceed 1,000,000 cycles during impulse pressure conditions
	 Couplings comply with applicable Det Norske Veritas North Sea standards for coupling applications
	 Available in a wide variety of materials, including high pressure stainless steel configurations upon request
Materials:	Coupler and nipple: steel, 316 stainless.
	Dust cap: aluminium body with stainless steel bead chain.
Sizes:	Available in $\frac{1}{4}$, $\frac{3}{8}$, $\frac{1}{2}$, $\frac{3}{4}$, 1" and 2".

Snap-tite® is a registered trademark of the Parker Hannifin Corporation.

W Series (Wing Style Interchange)



Application:	Widely used to connect hydraulic lines on oilfield equipment such as tongs, swivels, and other drill rig applications.
Features:	Threaded wing or hex sleeves enable easy connection and disconnection while under pressure
	 O-ring connected marker is highly visible during connection, and helps keep contaminants out of the threads while connected
	 Coupler has a high flow tubular valve designed to reduce pressure drop and turbulence while improving flow performance bulkhead mounting kits available to secure nipples for simplified connection and disconnection
	 Flanged bonded seal prolongs coupling life and is integral in the reduction of spillage and air inclusion
Materials:	Coupler and nipple: brass, steel wing nut.
	Dust plug and cap: brass body with stainless steel bead chain.
	Nipple mounting flange: steel.
Sizes:	Available in $\frac{3}{4}$ ", 1", $\frac{11}{4}$ " and $\frac{11}{2}$ ".

FOR INSTALLATION AND SAFETY GUIDELINES REFER TO THE TECHNICAL SECTION
OF THE DIXON HOSE AND COUPLING DIRECTORY



V / VH-Series (Snap-tite® H / IH Interchange)



Application:	Used for hydraulic as well as pneumatic oil and gas applications where there is a high rate of impulse, such as pneumatic tools.
Features:	Couplers have a high concentration of locking balls to reduce incidents of brinelling during operation
	Couplers and nipples comply with MIL-C-51234
	 Large diameter heavy duty knurled sleeves are designed to maximise performance under impulse conditions
	 Available in single shut-off, double shut-off, or straight through configurations with a wide selection of end connections
Materials:	Coupler and nipple: steel, brass, 316 stainless.
	Rigid dust plug and cap: aluminium body with stainless steel bead chain.
Sizes:	Available in $\frac{1}{4}$ ", $\frac{3}{8}$ ", $\frac{1}{2}$ ", $\frac{3}{4}$ ", 1", $\frac{1}{4}$ ", $\frac{1}{2}$ " and 2".

Snap-tite® is a registered trademark of the Parker Hannifin Corporation.

T Series (High Pressure Screw-Together Interchange)



Application:	Designed for extreme high pressure applications such as hydraulic rams and pumps where PSI up to 10,000 is possible.
Features:	 Threaded sleeve allows connection and disconnection while coupler and/or nipple are under pressure
	Urethane seal resists extrusion under high pressure during connection and disconnection
Materials:	Coupler and nipple: steel, 316 stainless.
	Dust plug and cap: steel body with steel chain lanyard.
Sizes:	Available in 1/4" and 3/8".



N Series (Bowes 51000 and MacDonald Interchange)



Application:	Designed for applications such as compressed air or inert gas.
	Application's include Oil Refineries, Chemical Plants for Nitrogen Service.
	Other application usages are Pneumatic tools and fire hose service.
Features:	Smooth collar connection and disconnection
	 Pneumatically energised seal provides an airtight seal at all working pressures
	'Push-Twist and Click' sleeve action
	Optional safety lock-ring for accidential disconnection
	Hose Barb and Staked Ferrule options available
Materials:	Coupler and nipple: steel, 316 stainless, brass.
	Dust plug and cap: steel body with steel chain lanyard.
Sizes:	Body Sizes: 3/8" and 1/2".
	Thread Sizes: 3/8", 1/2", 3/4", 1", 11/2".

P Series (Thor Finger Lock Interchange)



Application:	Designed for applications such as compressed air systems.
	Application's include Oil Refineries and chemical plants.
	Other application usages are Pneumatic tools and fire hose service.
Features:	 Interlocking connection with single or dual locking sleeves for security
	• 'Push-Twist' connection provides positive locking
	Optional safety-lock clip protects against accidental disconnection
Materials:	Coupler and nipple: steel, 316 stainless, brass.
	Dust plug and cap: steel body with steel chain lanyard.
Sizes:	Body Size: ½" . Thread Sizes: 3/8", ½", 3/4", 1", 1½".
	Hose barb and Staked Ferrules are optional. Sleeve option for Sleeve Flange.

FOR INSTALLATION AND SAFETY GUIDELINES REFER TO THE TECHNICAL SECTION
OF THE DIXON HOSE AND COUPLING DIRECTORY



Clamps



Heavy Duty T-Bolt Clamps



Heavy Duty Double Bolt Clamps



Spiral Clamps



Boss Clamps



Worm Gear Clamps



Hi -Torque Clamps



Single Bolt Superclamps



Aero Clamps

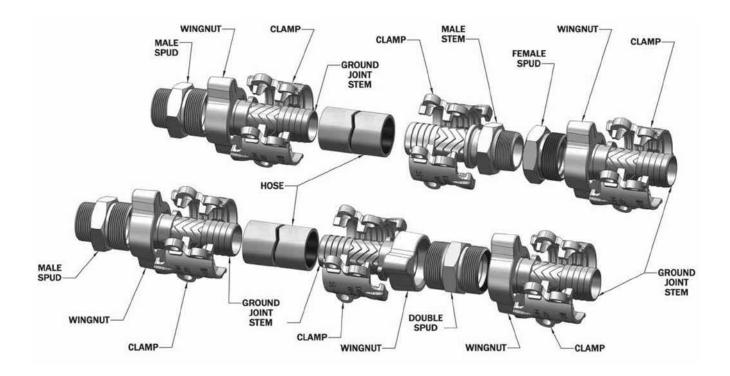


Preformed Band Clamps



Boss Coupling System

Features:	The spud part of the coupling serves as one half of the connection and is usually fixed to the equipment. The stem part that is clamped to the hose is the other half. The two halves are connected or disconnected by rotating the wing nut onto the spud. When connected they achieve a mechanical, as well as, a pressure seal.
Services:	Boss couplings are all-purpose hose couplings, universally recommended for steam hose connections. They are also widely used for air, water, fluid petroleum, chemicals and liquid petroleum gas up to 1" ID. Boss couplings can be applied to many types of rubber, synthetic, plastic, metallic or semi-metallic hose. Consult the factory for specific media capabilities.
Purpose:	Boss couplings supply a convenient threaded fitting to connect two lengths of hose, or a single length to a male or female threaded (NPT) outlet.
Material:	Stem: ¼" - 1" plated steel, 1¼" - 4" plated iron, 6" tubular steel. Spud: ¼" - 1" plated steel, 1¼" - 6" plated iron. Wing nut: ¼" - 1" plated steel, 1¼" - 6" plated iron (stainless steel and brass also available).
Seal Types:	Ground joint: copper or polymer seats. Washer: Klingersil® C-4401.



SAFETY ALERT

Worn-out hose couplings can be dangerous. They should be checked regularly and replaced when necessary.

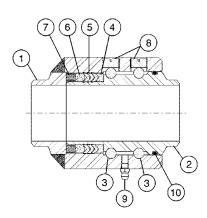
Each coupling user should review applications and add safety devices where indicated.

FOR INSTALLATION AND SAFETY GUIDELINES REFER TO THE TECHNICAL SECTION OF THE DIXON HOSE AND COUPLING DIRECTORY



V-Ring Swivel Joints

- 1. Body
- 2. Sleeve
- 3. Ball bearings
- 4. Seal retainer
- 5. V-Ring (pressure) seal
- 6. Spring retainer
- 7. Spring
- 8. Ball retainer screw
- 9. Grease fitting
- 10. O-Ring (dust) seal

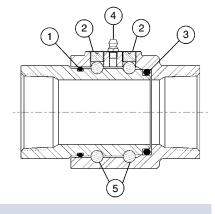


V-Ring Features

- The spring-loaded triple V-ring sealing system ensures a leak proof seal at either high or low pressure and an extended seal life compared to the conventional single O-ring design
- The 3" 8" carbon steel swivels are manufactured from a special grade of carbon steel with flame hardened dual raceways for greater load bearing capacity and longer life
- The stainless steel swivels are manufactured in 316 grade stainless steel for superior corrosion resistance
- Available with pressure ratings to 1,000 psi
- Available in carbon steel, stainless steel and aluminium

O-Ring Swivel Joints

- 1. O-Ring (dust) seal
- 2. Ball retainer screw
- 3. O-Ring (pressure) seal
- 4. Grease fitting
- Ball bearings



O-Ring Features

- The O-ring pressure seal ensures a leak-proof seal at either high or low pressure and smoother rotation at lower torque than multiple seal designs
- Spring-loaded PTFE pressure seals are available up through 3"
- Carbon steel and stainless steel O-ring type swivels provide greater strength and corrosion resistance when needed for lower torque applications
- Available in carbon steel, stainless steel, aluminium, brass and iron



Brass Ball Valves



female NPT x female NPT

Application:	To control the flow of crude oil and natural gas in various applications, from injection systems to blow out prevention in wells.
Features:	Rated to 600 PSI WOG: 150 PSI saturated steam
	Blow-out proof stems
	 Glass-filled reinforced PTFE seats and stuffing box ring; stem seals and washers
	Meets WW-V 35C, Type II Composition
	Ball valve handle replacements available
Materials:	Brass valve bodies, balls and stems.
	Plated steel handles and nuts with vinyl sleeves, both styles repairable.
Sizes:	1/4", 3/8" and 1/2" available in full port design.
	3/4", 1", 11/4", 11/2" and 2" available in standard port design.

Locking Handle Brass Ball Valves



female NPT x female NPT

Application:	To control the flow of crude oil and natural gas in various applications, from injection systems to blow out prevention in wells.
Features:	 Rated to 600 PSI WOG: 150 PSI saturated steam Blow-out proof RPTFE stem
	blow-out proof til 11 L stein
	Stainless steel sliding lock mechanism secures handle in
	 Open or closed position; can be padlocked opened or closed
Materials:	Brass valve bodies and stems.
	Chrome-plated brass ball.
Sizes:	$\frac{1}{4}$ ", $\frac{3}{8}$ " and $\frac{1}{2}$ " available in full port design.
	3 /4", 1", 11/4", 11/2" and 2" available in standard port design.

FOR INSTALLATION AND SAFETY GUIDELINES REFER TO THE TECHNICAL SECTION
OF THE DIXON HOSE AND COUPLING DIRECTORY



3-Way Diverting Ball Valves



T flow pattern female NPT x female NPT x female NPT

Application:	To control or divert the flow of media in various applications, from injection systems to blow out prevention in wells.
Features:	Rated to 400 PSI WOG: 100 PSI saturated steam
	Blow-out proof stem
	PTFE seats, seals, and thrust washer
	Adjustable stem packing
	• Temperature range to 160°C (320°F)
Materials:	Brass valve body.
	Chrome-plated brass ball.
Sizes:	1/2", 3/4", 1", 11/4", 11/2" and 2" available in standard port design.

Locking Handle Stainless Steel Ball Valves

sliding lock mechanism



full port with locking handle female NPT x female NPT

Application:	To control the flow of caustic and corrosive fluid in various oil field applications.
Features:	Full port rated to 1000 PSI WOG: 100 PSI. saturated steam
	 Reduced port rated to 800 PSI WOG: 100 PSI saturated steam
	Blow-out proof stem design
	• Temperature range -51°C to 232°C (-60°F to 450°F)
Materials:	316 stainless steel body, ball and stem PTFE seat, joint gasket and thrust washer.
Sizes:	$\frac{1}{4}$ ", $\frac{3}{8}$ ", $\frac{1}{2}$ ", $\frac{3}{4}$ ", 1", $\frac{1}{4}$ ", $\frac{1}{2}$ " and 2" available in reduced port and full port design.


sliding lock mechanism



reduced port with locking handle female NPT x female NPT



Ductile Iron Butterfly Valves





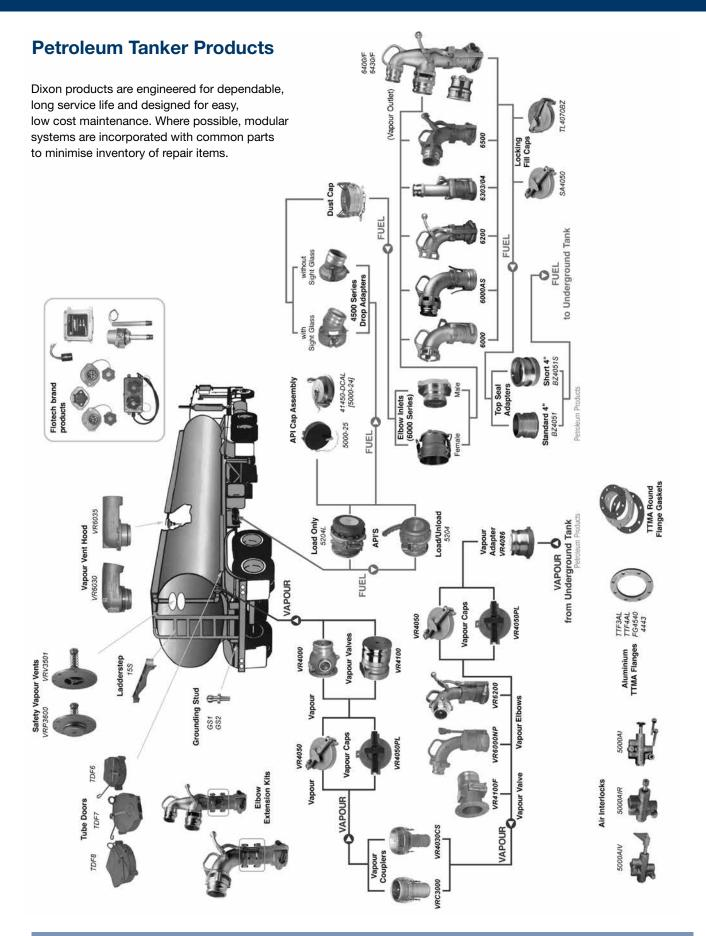
Applications:	For control of crude oil and oil by-products in pipe lines.
Features:	Rated to 200 PSI
	Will lock "open" or "closed"
	• For use between two 150 lb. flanges
Materials:	Ductile iron body, ASTM A126, class B.
	Aluminium bronze disc, ASTM B148, ALY.954.
	Stainless steel top and bottom stems.
	Buna-N seal and stem seals; PTFE bushing.
Sizes:	Available in 2", 3", 4" and 6".

Gate Valves



Applications:	Used for steam service in pipe lines or where ever there is a need for higher temperatures or pressures.
Features:	Bolted bonnet
	Female threaded ends
	• ASTM A105, ANSI B120.1; class 800
	Rated to 1975 PSI
	Maximum temperature: 426°C (800°F)
Materials:	Forged steel body.
Sizes:	Available in ½". ¾". 1". 1¼". 1½" and 2".







API Fittings 5300/5400 Series Couplers



5300 series



Applications:	Combined with valves, suitable for applications such as rail car and tank truck loading.
Features:	 Couplers are completely modular so they can be built with various face seal combinations to be compatible with different alternative fuels, performance levels and applications
	 5 cam design for easy alignment and tight connection
	Ball-end handle for easy, comfortable operation
	No special tools needed for maintenance
	Shaft seals can be changed without removing coupler from loading arm
	 Fully interlocked collar can not be opened when connected and can not be disconnected when opened
	 Fully compliant with API RP1004:2003 specifications
	 5300 series has a bonded nose seal while the 5400 series has a replaceable nose seal to accept multiple types
Materials:	Body: hard coated anodized AL 356 T6.
	Shroud: hard coated anodized AL 356 T6 with stainless steel insert.
	Link, shaft, pin and crank: hardened 17-4PH stainless steel.
	Cam: CF8M stainless steel.
	Poppet and bearing: ZA-12.
	Seals: Buna, Viton-B®, Viton® GFLT.
Sizes:	4" TTMA inlet mounting flange.

Viton® are registered trademarks of DuPont Dow Elastomers.

FOR INSTALLATION AND SAFETY GUIDELINES REFER TO THE TECHNICAL SECTION OF THE DIXON HOSE AND COUPLING DIRECTORY



API Fittings 5204 Load/Unload Valves



5204L load only valve



5204NG load/unload valve

Applications:	Combined with valves, suitable for applications such as rail car and tank truck loading or unloading.
Features:	 Couplers are completely modular so they can be built with various face seal combinations to be compatible with different alternative fuels, performance levels and applications When used with an API coupler (above) can be used as a high volume dry-disconnect connection Unique level and sight glass Chemical resistant crank seals Standard Viton® poppet seal Rotate nose for a new cam surface Reliable and user-friendly
Materials:	Body: hard coated anodized AL 356 T6.
	Shroud: hard coated anodized AL 356 T6 with stainless steel insert.
	Link, shaft, pin and crank: hardened 17-4PH stainless steel.
	Cam: CF8M stainless steel.
	Poppet and bearing: ZA-12.
	Seals: Buna, Viton-B®, Viton® GFLT.
Sizes:	4" TTMA inlet mounting flange.

Viton® are registered trademarks of DuPont Dow Elastomers.

FOR INSTALLATION AND SAFETY GUIDELINES REFER TO THE TECHNICAL SECTION OF THE DIXON HOSE AND COUPLING DIRECTORY

Email: sales@dixoneurope.co.uk



Dry Disconnect Couplings

When your product is:

- Expensive
- · Expensive to clean up
- · Expensive to reprocess or dispose
- · Hazardous to workers or the environment
- Prone to accidental spillage and product loss

Dry Disconnect Couplings are designed for quick and spill free connection and disconnection of hoses and pipelines. They are used by producers of ink, adhesives, fatty acids, pharmaceuticals, liquid soaps, petroleum, chemicals, agricultural and a wide variety of common caustic and specialty acids.



Push and turn - free flow, turn and pull - closed

Time saving-

No need to drain hoses or pipe systems

Economical-

No loss or spillage of liquids at connection or disconnection

Safety-

The valve cannot be opened until the unit is coupled

· Environment friendly-

Accidental spillage eliminated

· Safe and reliable-

Due to rugged construction

Interchanges with Avery Hardoll and Todo-matic®

Selectivity-

Optional selectivity for preventing contamination due to incorrect and cross-coupling

Product life-

Uncomplicated design and high quality materials ensures longer product life

• Working Pressure -

Aluminium: 260 psi / 18 bar Brass/ Gunmetal: 360 psi / 25 bar Stainless Steel: 360 psi / 25 bar


Optional Seals-

EPDM BR - nitrile Kalrez® Chemraz®

Perlast®


How it works

The principle of operation is identical for all sizes of couplings.



CLOSED:

 Turn and pull It's released - no spillage



Push and turn
 It's coupled - full flow

FOR INSTALLATION AND SAFETY GUIDELINES REFER TO THE TECHNICAL SECTION OF THE DIXON HOSE AND COUPLING DIRECTORY



Dry Disconnect Cam & Groove Couplings

Application:

For the bulk transfer of petroleum and gas, while ensuring a quick and spill-free connection.

General Features:

- · Compatible with most cam and groove style dry disconnects
- Spring loaded sealing device designed to "snap" closed should the valve become disconnected with the poppet open
- Contact the factory for chemical compatibility, size, and material selection
- Special configurations can be designed for your application

Adapter Features:

- Two-piece adapter design for easy rebuilding of adapters
- Fully interchangeable with Kamvalok® style fittings
- Aluminium fittings have aluminium nose piece and brass piston

Coupler Features:

- Dixon EZ Boss-Lock cam arms provide security from accidental opening due to vibration or snagging
- Heavy duty stainless steel crank and link provides long service life
- Dry disconnect coupler has automatic closing poppet assembly
- Stainless steel handle allows product exposure to corrosive chemicals or wash down service
- Strong handle attachment prevents sheared pins and misaligned crank assemblies
- Fully interchangeable with Kamvalok® style fittings
- Aluminium fittings have stainless steel (corrosion resistance comparable to 304 stainless) internals

A DBA style adapter (sold separately) is required for the coupler to operate Λ

Sizes:

Available in $1\frac{1}{2}$ ", 2" and 3" female NPT x coupler 2", $2\frac{1}{2}$ " and 4". Available in $1\frac{1}{2}$ ", 2" and 3" female NPT x adapter 2", $2\frac{1}{2}$ " and 4".

Materials:

Stainless steel, aluminium.

Adapter seals- Buna, Viton®, PTFE Encapsulated Silicone, EPT, Kalrez®, PTFE Encapsulated Viton®.

Coupler seals- Buna, Viton®, EPT, PTFE Encapsulated Silicone and Kalrez®, PTFE Encapsulated Silicone and Chemraz®, PTFE Encapsulated Viton® and Chemraz®, Kalrez® and PTFE.

Delrin®, Kevlar® and Zytel® are registered trademarks of E.I. duPont Nemours and Company. Kalrez® and Viton® are registered trademarks of DuPont Dow Elastomers.

Kamvalok® is a registered trademark of OPW Engineered Systems.



11/2" and 2" DBA adapter



3" DBA adapter



11/2" and 2" straight coupler



3" straight coupler



90° swivel

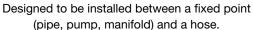


Safety Breakaway Couplings

Applications:	Coupling is designed to break a connection when accidental force is applied, used most commonly on tank trucks, railcars and barges to limit the possibility of environmental impact and loss of product that a break can create.
Features:	 Coupling automatically senses an excessive load, closes the valves and disconnects High flow rate / low pressure drop
	Female NPT is standard, optional ANSI / DIN flanges or male NPT are available
	Working pressure: Stainless steel 360 PSI and Aluminium 230 PSI at ambient temperature 21°C (70°F)
Materials:	Industrial version is available in stainless steel or aluminium.
	Marine version is available in stainless steel only.
	Viton® is standard seal.
Sizes:	Available in 2", 3", 4", 5", 6" and 8".

INDUSTRIAL VERSION






MARINE VERSION

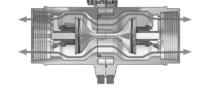



Designed to be installed between two hoses.

HOW IT WORKS

Safety break-away couplings have three external break bolts. In the case of axial tension all of the bolts take up the force corresponding to the break force on the hose with a safety margin. Non-axial forces concentrate the tension forces more strongly on one bolt, so that the safety break-away coupling reacts in a natural way to the reduction of the hose break forces.







BEFORE emergency disconnect

The safety break-away valve consists of two halves, each with a valve that has an O-ring seal.

AFTER emergency disconnect

When the safety break-away couplings separate, it allows the valves to close. The two valves close rapidly, minimising exposure to personnel and the environment.

FOR INSTALLATION AND SAFETY GUIDELINES REFER TO THE TECHNICAL SECTION OF THE DIXON HOSE AND COUPLING DIRECTORY



Fluid Management System

Applications:	Nozzles and receivers are used together to make refueling and adding maintenance liquids to vehicles easier and safer; essential when production cannot be stopped to add fluids.
Features:	 Color coding is used for engine oil, diesel fuel, coolant, transmission and hydraulic oils
	 Fully compatible and interchangeable with industry standards
	Standard and high flow series available
	Service box housing also available
Materials:	Anodized aircraft grade aluminium.
Sizes:	Engine oil- 3/4".
	Coolant- 1/2".
	Hydraulic oil- 34".
	Transmission fluid- 1/2".
	Diesel fuel- 11/2".



service box for tank trucks

Standard Series

High Flow Series also available.



diesel fuel nozzle





diesel fuel nozzle



engine oil nozzle





engine oil receiver



hydraulic oil nozzle





hydraulic oil receiver

FOR INSTALLATION AND SAFETY GUIDELINES REFER TO THE TECHNICAL SECTION OF THE DIXON HOSE AND COUPLING DIRECTORY



Other components available for

transmission fluid and coolant.

FloTech™ Overfill Prevention Products

Overfill detection for road tankers is a secondary emergency shut-off system used to prevent overfilling of tanker compartments during the terminal loading process. When an overfill situation is detected, the system will override and shut down the terminal pump/metering equipment filling the tanker compartment(s).

FloTech™ products specifications for bottom loading and are approved by FM and CSA. Products are manufactured in accordance with EN13922.



Features:

- Several systems, configurations and complete kits available
- Monitors feature easy installation and programming
- 2-wire and 5-wire available
- Monitor can be programmed up to 100,00 times without sending back to factory
- Auxiliary input for Hobb type switches
- Fully compatible with competitors products
- Monitors include advanced diagnostic capabilities as well as signal translation abilities for all socket types (optic, thermistor or float)
- System offers true load at any rack compatibility
- Stainless steel terminal blocks resist rusting of contacts
- Plug & Play version also available to reduce connection times and user error



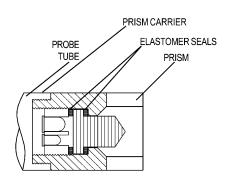
Principals of Operation

Trouble Free Probes and Sensors:

FloTech™ brand probes/sensors do not use epoxy bonded prisms as a means to seal the prism. Therefore, they are not subject to malfunction due to epoxy/ prism interface separation. FloTech™ brand probes/sensors incorporate a double elastomer design which seals and secures the sensitive optic prism tip. The elastomer seals are flexible allowing thermal expansion and resistance to steam cleaning and petroleum chemical attack.

FloTech™ brand components are manufactured to be installed easily, even on other systems. They have been designed to be drop-in compatible with API systems being used around the world.

FloTech™ brand products are covered by a three year limited warranty.



FOR INSTALLATION AND SAFETY GUIDELINES REFER TO THE TECHNICAL SECTION OF THE DIXON HOSE AND COUPLING DIRECTORY



Optic System Tester



Applications:	Used to trouble shoot overfill system circuits.
Features:	Will work with any optic overfill system
	 The optic test kit includes a Go, No/Go tester and test lead sets to test 5-wire optic probes, 2-wire optic probes and on-board monitor socket outputs
	Uses same permissive signal verification as an optic rack monitor
	Multiple accessories and options available
Materials:	Durable plastic case, heavy duty cable connectors and test leads.

API Compatible Rack Cords



Applications:	Used to connect the loading rack monitor to the socket on a fuel tanker.
Features:	Cords available in coiled or straight lengths
	Plug body is coded optic blue or thermistor green
	Wiring is compatible with competitor colour codes and wiring configurations
	 Cord features heavy duty, highly visible orange jacket to meet trip hazard requirements
Materials:	Button contacts are 316 stainless steel.
	Reinforced nylon plugs with stainless contact pins.



Valves

Manufacturer and distributor of fire protection valves

- Hose valves
- · Pressure reducing
- Pressure regulating
- Globe valves
- Gate valves
- Ball valves
- Angle valves
- Pressure restricting angle valves
- Wharf hydrants
- UL and FM approved





Fire Department Connections

- Single, double, and triple clappers
- · Angled and straight bodies
- Polished and/or chromed
- Concealed and reversible
- Sidewalk connections (2, 3, and 4 way)
- Roof connections
- · Special threads in stock
- UL and FM approved where required

Hose

- Mill hose, single and double jacket, coupled, uncoupled
- 300#, 400#, 500#, 800# available
- Single and double jackets
- Rack hose
- Booster hose
- Speciality hoses in stock: forestry, UL labeled, MSHA, potable water, urethane covered



Email: sales@dixoneurope.co.uk

FOR INSTALLATION AND SAFETY GUIDELINES REFER TO THE TECHNICAL SECTION OF THE DIXON HOSE AND COUPLING DIRECTORY



Telephone: +44 (0)1772 323529

Fire Products - Dixon Powhatan

Hydrant Adapters

- · Brass and aluminium
- Caps and plugs
- Reducers
- · Hex, pin and rocker lug, swivels and long handle
- · Most threads in stock others available
- Polished and/or chromed
- · Spanners for Storz, pin and rocker lug





Hydrant Nozzles

- Brass fog
- · Heavy duty
- Electrical
- Pow-R-Fog
- Plain tips
- Play pipes
- Rack nozzles
- Garden hose twist
- Thermoplastic
- Monitors
- Aluminium constant and adjustable fog

Hose Couplings

- Brass and aluminium expansion rings
- Forestry rocker lug and forged ¹/₄ turn forestry
- Booster hose fitting and installation kit
- Storz
- Instantaneous Couplings & adapters
- Suction Hose Couplings





Permanently Attached Couplings - Holedall® System

Frac Fittings



4" female fitting HUF206400CS



4" male fitting HUM206400CS



4" male NPT fitting STC40CSHD



4" wing nut HU206400N



4" forged two-piece hammer nut

Applications:	Used in the fast paced transfer of water and sand slurry to a hydraulic fracturing site.
Features:	One-piece design
	Hammer nut forged to ASTM 105N standards
	• 400 PSI working pressure at 21°C (70°F) *
	 Offers no leak path as typically experienced with two-piece threaded systems
	Long lasting and dependable
	 Interchangeable with hammer union parts already in service
	Durable and safe with reliable hose retention
	• 4:1 safety factor (SF) *
Materials:	Machined malleable iron stems to ASTM A47.
Sizes:	4".

* 400 PSI working pressure with a minimum 4:1 safety factor (hose burst:hose working pressure) is achieved with Dixon carbon steel ferrule part numbers CF400-6CSHD through CF400-16CSHD. When assembling hose with abrasion resistant covers, such as UHMW polyethylene, you will need to use Dixon's heavy duty (HD) carbon steel ferrule part numbers CF400-6CSHD through CF400-16CSHD. Other size HD ferrules are available upon request.

Note: Water and petroleum transfer hoses rated from 100 to 300 PSI WP (4:1 SF) have excellent test results with the standard King Crimp ferrules CF400-xxCS.



FOR INSTALLATION AND SAFETY GUIDELINES REFER TO THE TECHNICAL SECTION
OF THE DIXON HOSE AND COUPLING DIRECTORY

Telephone: +44 (0)1772 323529



Permanently Attached Couplings - Holedall® System

Hammer Unions

Applications:

Color coded connectors for temporary pipe and flow line installation.

* note: Socket weld configurations and other materials are available

* mismatching components of one series with another (i.e. 602 series with 1502 series) can lead to destruction of property, serious bodily injury or death



100 Series



Features:	 Used on low pressure manifolds and lines and in applications running air, water, oil or gas up to 1,000 PSI NSCWP (non-shock cold working pressure) Yellow fitting body, black nut
Materials:	Forged steel.
Sizes:	Available in 2", 21/2", 3", 4", 6" and 8".

200/206 Series



Features:	Used in general service applications running air, water, oil or gas up to 2,000 PSI NSCWP (non-shock cold working pressure)
	 Grey fitting body, blue nut Features an O-ring mounted fitting body
Materials:	Forged steel.
Sizes:	Available in 1", 1½", 2", 2½", 3", 4",6" and 8".

1502 Series



Features:	Lip type seal ring minimises fluid flow turbulence while creating a pressure seal
	 For use in extreme high pressure applications running air, water, oil, gas or mud up to 15,000 PSI NSCWP (non-shock cold working pressure)
	Red fitting body, blue nut
Materials:	Forged steel.
Sizes:	Available in 2".




Holedall® Internal/External Swage Couplings and Ferrules

Internal Expansion (IX)

Internal expansion or swaging, is the process by which the stem is internally expanded to compress the hose material against the serrated internal ferrule wall to provide retention. Internal expansion also provides full flow through the bore of the stem significantly reducing turbulence and making cleaning significantly easier.


Internal expansion is achieved by pulling a hardened tool of the same size as the hose bore, called a dolly or plug down the inside of the stem in order to expand it. The compressive force exerted on the hose wall by the stem causes the hose material to flow into the serrated cavities of both stem and ferrule, providing a permanently attached secure mechanical bond.



External Swaging (ES)

External Swaging is the opposite process to internal expansion, in that it is the process of reducing the ferrule onto the hose outside diameter and subsequently compressing the hose material into the serrated cavities of both the stem and ferrule, providing a safe and secure method of attachment.

External swaging is achieved by pushing the hose and end coupling assembly through a hardened steel split-die. The internal diameter of the die is smaller than the external diameter of the ferrule. Similar in process to internal expansion, the external diameter of the ferrule is permanently reduced which results in compressive force exerted onto the hose wall causing it to flow into the serrated cavities of both stem and ferrule, providing a permanently attached secure mechanical bond.



Applications:	Used in higher pressure applications such as oil suction and discharge, as well as barge and dock loading and unloading.
Features:	• This multi-purpose, high pressure coupling system requires no bolts and results in a clean coupling with no protrusions. The swaging operation is fast and hose of various lengths and different styles can be coupled. Ease of operation, flexibility and economy make the Holedall® method an unequalled assembly system
	Couplings are furnished with pipe thread, plain, grooved or flanged ends
	• 300-600 PSI working pressure depending on size, contact the factory for more information
	Dixon Holedall® stems and ferrules are specifically designed to be used together as a coupling system. Due to differences in dimensions and tolerances, for safety reasons, do not use other manufacturer's stems or ferrules with Dixon Holedall® product
Materials:	Stainless steel or carbon steel.
Sizes:	1½" - 10" hose ID.

FOR INSTALLATION AND SAFETY GUIDELINES REFER TO THE TECHNICAL SECTION
OF THE DIXON HOSE AND COUPLING DIRECTORY



Permanently Attached Couplings - Holedall® System

External Swage High Pressure Couplings



Applications:	For services requiring extremely high pressure (up to 3,000 PSI) applications such as on small and medium size drilling rigs: used for slim hole, core drill, workover, seismograph, water well, blast or shot holes, etc.
Features:	 Long, rugged fittings machined from seamless pipe and tubing with specially designed serrations mating ferrules machined from heavy wall material with matching serrations to ensure better coupling retention
	 Couplings are shipped with matching ferrules. To ensure receipt of a properly sized ferrule please provide hose OD when ordering. Make sure both ends of the hose are measured for OD
	 Must be swaged with a 50 Ton, 100 Ton or 350 Ton Ram
	API and NPT sizes are interchangeable
Materials:	Zinc plated steel.
Sizes:	Available in 2", 21/2" and 3".

Rotary Hose Couplings



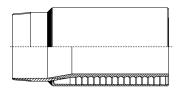


Applications:	Couplings are used for both land-based and offshore drilling operations involving down linking, directional drilling, negative pressure pulses and other applications.		
Features:	Complies with API 7K specifications		
	Working pressure: 5,000 PSI		
	Test pressure: 10,000 PSI		
	 Independent, elevated temperature tested to 82°C (180°F) 		
	• 47.5 tons end pull test		
	• 15,000 cycle test at full working pressure		
Materials:	Stainless steel or carbon steel.		
Sizes:	Available in 21/2", 3" and 31/2" ID.		



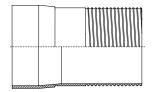
Holedall® High Pressure & Custom Made Couplings

Dixon Group Europe Ltd, whilst being the manufacturer and distributor of the standard range of Holedall® High Performance Hose Couplings are also able to supply a variety of custom designed couplings with a wide range of end configurations and service applications. Design variables of coupling length, materials, wall thickness and serration detail provide for installations ranging from lightweight industrial hose to high pressure hoses used in hazardous environments offshore.



Holedall® High Pressure Coupling Assembly

The Holedall® High Pressure Coupling Assembly can be supplied for either Internal Expansion or External Swage for working pressures of up to 2,500 psi (170 bar) in size 2" through 10". The assembly is supplied as a one-piece unit with the ferrule being welded to the stem. The assembly can be supplied in various materials including: Stainless Steel and Carbon Steels with Charpy Impact Testing conforming to NACE STD MR-01-75 for both Sour and Non-Sour services.



End terminations include: Welding Neck Flange, API/NPT Thread and Hammer Lug Union.



Holedall® Composite Hose Scroll Tails

Composite Hose Tails are produced for leading Composite Hose Manufacturers in both Carbon and Stainless Steels with fixed and swivel flanged, grooved and threaded end terminations for External Crimping and Swaging in nominal bore sizes up to 10".

Holedall® Hammer Lug Union End Termination

Holedall® IX stem with integral 4" fig 206 hammer lug union end termination. Holedall® EC stem with integral 4" fig 206 hammer lug union end termination for UHMWPE, XLPE and chemical hose.

- Male sub and Dixon branded nut
- Female sub



Whatever your application, the Holedall® brand of high integrity hose couplings are engineered for the exacting service that is demanded by industry today.

Leak-free sealing, coupling retention and maximum end-load capability is achieved with this permanently attached interlocking coupling system.

The Holedall® design is simple...the performance impressive.

FOR INSTALLATION AND SAFETY GUIDELINES REFER TO THE TECHNICAL SECTION OF THE DIXON HOSE AND COUPLING DIRECTORY



Permanently Attached Couplings - Holedall® System

Holedall[®] Swaged Rotary Drilling Hose Coupling System

In conjunction with the World's leading Rotary/Vibrator Drilling Hose manufacturers, Dixon have developed the Holedall® Swaged Rotary Hose Coupling Assembly System. This technology enables both Hose manufacturers and distributors alike to produce safe and secure High Pressure Mud/Rotary Hose Assemblies, in a fraction of the time it traditionally takes using built-in couplings.

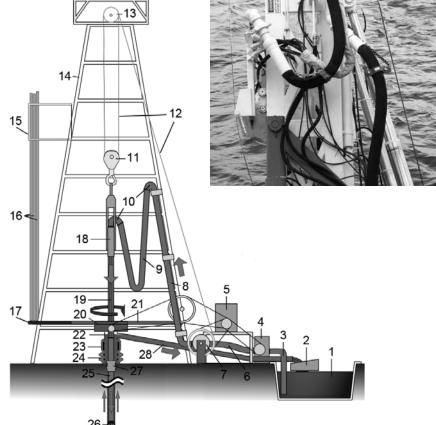
These couplings are used for both land-based and offshore drilling operations involving down linking, directional drilling, negative pressure pulses etc. which occur in today's advanced drilling technologies

Typical Drilling Rig Components.

- 1 Mud tank
- 2 Shale shakers
- **3** Suction line (mud pump)
- 4 Mud pump
- **5** Motor or power source
- 6 Vibrating hose
- 7 Draw-works (winch)
- 8 Standpipe
- 9 Rotary/Kelly hose
- 10 Goose-neck
- 11 Traveling block
- 12 Drill line

- 13 Crown block
- 14 Derrick
- 15 Monkey board
- **16** Stand (of drill pipe)
- 17 Pipe rack (floor)
- **18** Swivel (On modern rigs this may be replaced by a top drive)
- 19 Kelly drive
- 20 Rotary table
- 21 Drill floor
- 22 Bell nipple
- 23 Blowout preventer (BOP) Annular

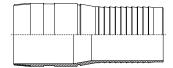
- 24 Blowout preventers (BOPs) pipe ram & shear ram
- 25 Drill string
- 26 Drill bit
- 27 Casing head
- 28 Flow lin





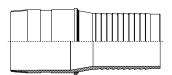


Holedall® Hookie - Hook Stem & Ferrules



Hookie – Hook Stems & Ferrules are predominantly used for Bulk Loading/Rig Supply Hose operations on Offshore applications.

Stems are supplied Yellow Zinc Plated in accordance with BS1706: 1990 as standard, with threads to API Standard 5B: 1988. (NPT)



HOOKIE HOOK STEM			
INTERNAL EXPANSION STEM CARBON STEEL - PART NO.	EXTERNAL SWAGE STEM CARBON STEEL - PART NO.	NOMINAL BORE / DN	
HA0141ZP HA0142ZP HA0143ZP	HA0197ZP HA0198ZP HA0199ZP	3" / 80 4" / 100 5" / 125	

Internal Swage Ferrules can be supplied in either, natural, Yellow Zinc Plated or Powder Coat Painted finishes in accordance with Oil & Gas UK colour coding scheme or to suit specific requirements.

Ferrule Colour Coding

FERRULE COLOUR CODING		
FERRULE COLOUR CODE	HOSE APPLICATION	
Yellow Orange Blue Brown Red Green Black Purple Pink (Black/	Dry Cement Dry Baryte Potable Water Diesel Oil / Fuel Base Oil / Brine Drill Water Oil Based Mud Glycol Base Oil / Fuel Oil	
Brown Strip) No Colour	Scale Inhibitor	



External Swage or Crimp Ferrules are usually supplied in Yellow Zinc Plated finish.

Hookie - Hook Hose Lifter



Dixon are able to supply hose lifters specifically designed for use with Bulk Loading Hose/ Hookie Hook Stems.

Manufactured in forged carbon steel. All Hoselifters are supplied with proof load test and material (3.1) certificates and are available in bore sizes 3", 4" and 5". Safe working load is 4 Tons, with a proof load test of 8 Tons. Hose Lifters are supplied complete with retaining clamp.

HOOKIE - HOOK HOSE LIFTER			
PART NO.	SIZE		
HA0900-3 HA0900-4 HA0900-5	3" 4" 5"		

FOR INSTALLATION AND SAFETY GUIDELINES REFER TO THE TECHNICAL SECTION OF THE DIXON HOSE AND COUPLING DIRECTORY



Technical & Safety Information

S.T.A.M.P.E.D.

When fabricating and specifying hose assemblies ask the following questions:

Size:	What is the I.D. (Inside Diameter) of the hose? What is the O.D. (Outside Diameter) of both ends of the hose? What is the overall length of the assembly required?
<u>T</u> emperature:	What is the temperature range of the media (product) that is flowing through the hose assembly? What is the temperature range of the environment that surrounds the outside of the hose assembly?
Application:	How is the hose assembly actually being used? Is it a pressure application? Is it a vacuum (suction) application? Is it a gravity flow application? Are there any special requirements that the hose assembly is expected to perform? Is the hose being used in a horizontal or vertical position? Are there any pulsations or vibrations acting on the hose assembly?
<u>M</u> edia:	What is the media/material that is flowing through the hose assembly? Being specific is critical. Check for: Abrasive materials, chemical compatibility, etc
Pressure:	What is the maximum pressure including surges (or, maximum vacuum) that this hose assembly will be subjected to? Always rate the maximum working pressure of your hose assembly by the lowest rated component in the system.
Ends:	What couplings have been requested by the user? Are they the proper fittings for the application and hose selected?
<u>D</u> ixon:	Dixon recommends that, based on the hose, fittings and attachment method used, all assemblies be permanently marked with the designed working pressure and intended media. Do not use other manufacture's fittings or ferrules with Dixon products due to the differences in dimensions and tolerances. We also recommend that all hose assemblies be tested frequently.

Be Safe: Any questions on application, use or assembly please call Dixon.



B.E.S.A.F.E.

We encourage you to share this information with anyone who may be effected by the selection, installation, maintenance or use of any hose assembly. Always use quality products to B.E.S.A.F.E.

Hose assemblies must be inspected prior to each use. Worn out fittings, attachment devices, hose and accessory items must be replaced. Retaining devices (safety devices) such as clips, cables or chains must be used. Clamps must be checked regularly to the specified torque found in the Dixon literature. Under no circumstance should any coupling be disconnected while under pressure unless the coupling is specifically designed to do so. Disconnecting couplings under pressure could result in serious injury or death, and destruction to property and equipment.

For all hose assemblies in use:

<u>B</u> eware	hose assemblies when used improperly or in the wrong application can be dangerous. The maximum working pressure shown on the hose is not an indication of the working pressure of the assembly. Based on the hose, fittings and attachment method used all assemblies should be permanently marked with the designed working pressure and the intended media. The assembly working pressure should be permanently displayed. Hose assemblies must be used for the intended service only. Never alter manufactured product or substitute component parts.
<u>E</u> liminate	hazardous conditions by inspecting, maintaining and testing hose assemblies. Dixon recommends that all hose assemblies are tested in accordance with the hose manufacturer's specifications. The application determines the regularity of the re-testing schedule.
<u>S</u> ecure	and inspect hose, fittings, clamping devices and safety accessories before each use. Never take for granted that the coupling or attachment devices are properly installed.
<u>A</u> lways	inspect and re-tighten the bolts of any bolt style clamping device to the manufacturer's torque specifications.
<u>F</u> ittings	hose and clamping devices that are worn out or damaged must be removed from service.
<u>E</u> ducate	your employees about the proper use, care and potential hazards of hose assemblies. Take advantage of Dixon's free Hose Assembly Safety Programme and the follow up Training Seminar to aid you in setting up your own inspection programme. Any questions on applications, use or assembly call our technical support team.

FOR INSTALLATION AND SAFETY GUIDELINES REFER TO THE TECHNICAL SECTION OF THE DIXON HOSE AND COUPLING DIRECTORY



Technical & Safety Information

Dixon Hose Assembling

To provide a complete service to it's customers Dixon has made considerable investment in its extensive in-house hose assembling capabilities, under pinned by a traceable Quality System in accordance with BSEN ISO 9001:2008 and compliance with PED 97/23/EC. The capability is supported by a huge inventory of couplings to produce hose assemblies utilising the following methods:

Rubber, PTFE* and Composite**

- Internal Expansion (IX) 25mm to 305mm nominal bore
- External Crimp (EC) 6mm to 102mm nominal bore
- External Swage (ES) 25mm to 102mm nominal bore
 - * EC only, **EC & ES only

Rubber and PVC

- Heavy Duty Double Bolt Clamps
- · Band & Pre-formed Band Clamps
- · Heavy Duty T-Bolt Clamps
- Hi-Torque Clamps
- Compression Rings
- BSEN 14420-3:2004 Safety Clamps (formerly DIN 2817 etc)

Metal

- Welding procedures are in accordance with ASME IX, and BSEN 288
- Welders Qualifications to ASME IX and BSEN 287

Test procedures and additional services

Our pressure testing facilities include:

- · Pneumatic Leak Test (Air under Water)
- Hydrostatic Proof and Burst tests up to 380 bar (5510 psig)
- Hydrostatic Proof and Burst test certification can be supplied with a Chart Recorder read-out if requested at time of order placement
- Assemblies can also be Hydrostatically tested using de-mineralised water (Maximum Chloride content of 30mg/l) when requested
- Liquid Penetrant Inspection to ASME V Article 6 & ASME B31.3 Table 341.3.2
- Liquid Penetrant Technicians qualified to PCN Level 2
- Sub-Contract X-Ray in accordance with ASME V Article 6 with acceptance level to ASME B31.3 Table 341.3.2
- Endoscope

Registered supplier to the UK Ministry of Defence.



Pressure Equipment Directive 97/23/EC

The Pressure Equipment Directive 97/23/EC was embraced by the European Parliament and the Council of Ministers on 29 May 1997, enforced a further 2 years later on 29 November 1999 but with a 3 year grace, whereby compliance to its requirements were elective until 29 May 2002.

Failure to comply could result in prosecution by way of a fine, prison sentence or both.

On the whole the PED is legislation across the European Environment Agency (EEA), which requires that all pressure equipment must be fully compliant with regards to particular aspects such as material selection, design, manufacturing techniques, personnel qualification, testing requirements, product marking and user liability.

The Directive covers pressure equipment and assemblies with a maximum allowable pressure PS greater than 0.5 bar and includes such equipment as reaction vessels, industrial pipe-work, pressurised storage containers, heat exchangers, pressure accessories and safety devices. The PED's interpretation of an assembly being several pieces of pressure equipment assembled to form an integrated system.

PED accreditation, where applicable, allows for the active placing of the CE mark on pressure equipment and is a given passport to free trade within the EEA, without the need for statutory inspection by current Member States.

As a result, Dixon Group Europe have revised their manufacturing methodology and integrated an already efficient ISO 9001 quality management system with the Essential Safety Requirements of the PED, accredited by Lloyds Register, Notified Body Number 0038.

For further information on how this can benefit your business, please contact us on 01772 323529

Trademarks

Delrin®, Kevlar®, PTFE and Zytel® are registered trademarks of E.I. duPont Nemours and Company. Kalrez® and Viton® are registered trademarks of DuPont Dow Elastomers.

All other trademarks appearing in Dixon's Illustrated Price List are the property of their respective owners.

FOR INSTALLATION AND SAFETY GUIDELINES REFER TO THE TECHNICAL SECTION
OF THE DIXON HOSE AND COUPLING DIRECTORY



Terms & Conditions

Limited Warranty

Dixon Group Europe Ltd (herein called "Dixon") warrants the products described herein, and manufactured by Dixon to be free from defects in material and workmanship for a period of one (1) year from date of shipment by Dixon under normal use and service. It's sole obligation under this warranty being limited to repairing or replacing, as hereinafter provided, at its option any product found to Dixon's satisfaction to be defective upon examination by it, provided that such product shall be returned for inspection to Dixon's factory within three (3) months after discovery of the defect. The repair or replacement of defective products will be made without charge for parts or labour. This warranty shall not apply to: (a) parts or products not manufactured by Dixon, the warranty of such items being limited to the actual warranty extended to Dixon by its supplier; (b) any product that has been subject to abuse, negligence, accident, or misapplication; (c) any product altered or repaired by others than Dixon; and (d) to normal maintenance services and the replacement of service items (such as washers, gaskets and lubricants) made in connection with such services. To the extent permitted by United Kingdom law, this limited warranty shall extend only to the buyer and any other person reasonably expected to use or consume the goods who is injured in person by any breach of the warranty. No action may be brought against Dixon for an alleged breach of warranty unless such action is instituted within one (1) year from the date the cause of action accrues. This limited warranty shall be construed and enforced to the fullest extent allowable by applicable United Kingdom law.

OTHER THAN THE OBLIGATION OF DIXON SET FORTH HEREIN, DIXON DISCLAIMS ALL WARRANTIES, EXPRESS OR IMPLIED, INCLUDING BUT NOT LIMITED TO ANY IMPLIED WARRANTIES OF MERCHANTABILITY OR FITNESS FOR A PARTICULAR PURPOSE, AND ANY OTHER OBLIGATION OR LIABILITY. THE FOREGOING CONSTITUTES DIXON'S SOLE OBLIGATION WITH RESPECT TO DAMAGES, WHETHER DIRECT, INCIDENTAL OR CONSEQUENTIAL, RESULTING FROM THE USE OR PERFORMANCE OF THE PRODUCT.

Some products and sizes may be discontinued when stock is depleted, or may require a minimum quantity for ordering.

Dixon Group Europe Ltd is committed to a policy of continuous development, and as such, the above detailed specification and may be subject to change without notice. Dixon Group Europe Ltd reserves the right to change and modify designs and specification without notice.

Pricing

Dixon will always try to maintain pricing, however, with the fluctuation of material cost we may be forced to change prices. Please be aware pricing is subject to change without notice.

Freight/Postage & Carriage Charges

Postage & carriage charges are at the customer's expense and will be charged at current appropriate rates.

Returns

Dixon will allow its customers to return any product for any reason within 30 days of shipment, provided it is received in a saleable condition. The customer must call to receive a CCR number prior to returning goods to Dixon and shipping will be at the customer's expense, unless it is determined Dixon created the reason for the return.

A re-stocking charge of 25% applies to all returns.

Limits of Liability

This catalogue is intended as a product offering. It is not intended to be a user or technical manual. Information in this catalogue is subject to change without notice. All users and distributors of products sold through this catalogue should contact Dixon with questions of use, compatibility's, coupling procedures and life of product. Dixon's full time engineering and test staff is always available to recommend uses and to assist distributors and users with questions.

Copyright

Copyright[©] 2013 by Dixon Group Europe Ltd.

All rights reserved. This book is copyrighted material. Use, reproduction or copying of it by anyone other than Dixon is strictly forbidden without its express written consent.



58

Telephone: +44 (0)1772 323529

Index

Page #	Page No.	F		P	
		Ferrules	28 - 50	P Series	29
A		Fire Hose	45	Permanently Attached Fittings	47 - 53
A101AS Air/Water Hose	4	Fire Products	45 - 46	Petroleum Tanker Products	36 - 43
A101HP Air/Water Hose	4	FloTech [™] Overfill Prevention	43	Powhatan	45 - 46
A102HP Air/Water Hose	5	Fluid Management	42 - 43	Preformed Band Clamp	30
A104 Multi Purpose Hose	7	Frac Fittings	47	PREMflex PVC Hose	6
A190 Air/Water Hose	5			Pressure Equipment Directive	57
A210 Water Suction Hose	5	G		PTFE Hose	11
A230 Steam Hose	10	Gate Valve	35	PVC Hose	6, 9
A400EU Oil, Mud & Seawater Hose	7	General Purpose Hose	7 - 10	1 10 11030	
A410 UHMWPE Chemical Hose	10	GSM Armoured Hose	14	Q	
A430 Oil Hose	7			Ouisk Release Couplings	24 20
A901 Composite Oil Hose	8	н		Quick Release Couplings	24 - 29
A906 Composite Chemical Hose	8	H Series	25	R	
A911 Composite Chemical Hose	9	Hammer Unions	48		
Adflex Metallic Hose	12	Heavy Duty Double Bolt Clamp	30	Rotary Hose Coupling	50
Aero Clamp	30	Heavy Duty T Bolt Clamp	30		
Agri-lock Quick Connect Fittings	22	Hi - Torque Clamp	30	S	
Air Hose	4 - 6	Holedall [®]	47 - 53	Safety Breakaway Coupling	41
Air King™ Couplings	15	Hookie Hook	53	Seawater Hose	7 - 10
Air Receiver Manifold	16	Hose	4 - 15, 45	Single Bolt Clamp	30
API 5204 Load/Unload Valve	38	Hose Assembly	56	Spiral Clamp	30
API 5300/5400 Coupler	37	Hose Lifter	53	ST Series	27
API Fittings	37 - 38	Hose Safety Cable	15	STAMPED	54
Armoured Hose	14	HP/THP Metallic Hose	13	Steam Clamp	30
_		HT Series	26	Steam Hose	10
В		Hydrotest Pump	17	Suparflex Metallic Hose	12
Baku PVC Hose	9	Hyperflex Metallic Hose	13	Swage Couplings	28 - 50
Ball Valve	33 - 34			Swivel Joints	32
Bayco™	36 - 43	,			
BESAFE	55	Industrial Valves	33 - 34	т	
Boss Clamp	30	Irribulk PVC Hose	6	T Series	28
Boss Coupling System	31			Terms & Conditions	58
BulkStream [™] Hose	14	K		Terms & Conditions	
Butterfly Valve	35	K Series	25	V	
		King Crimp System	20 - 21		
C		King Safety Cable Hose Restraints	15	V Ring Swivel Joint	32
Cam & Groove	18 - 19, 40			V Series	28
Chemical Hose	7 - 10	L		Valve - 3 Way Diverting Ball Valve	34
Clamps	30	Locking Handle Ball Valve	33 - 34	Valves	33 - 35, 45
Composite Hose	8 - 9			VEP Series	26
Crimp Machines	23	M			
Custom Built Hose	14	Metallic Hose	12 - 13	W	
		Mud Hose	7 - 10	W Series	27
D				Warranty	58
Delvac PVC Hose	6	N		Water Fitting Agri-lock	22
Dry Disconnect Cam & Groove Cou	plings 40	N Series	29	Water Hose	4 - 6
Dry Disconnect Couplings	39			Whipcheck Style Hose Restraint	15
		0		Worm Gear Clamp	30
E		O Ring Swivel Joint	32	WS Series	24
External Swage Couplings & Ferrule	es 28 - 50	Oil Hose	7 - 10	WS Series (Blowout Prevention)	24



Dixon Europe

Dixon Deutschland GmbH

Godesberger Strasse 20b D-53842 Troisdorf-Spich

Germany

Tel: +49 (0)2241 844 06-0 Email: info@dixon-deutschland.de

Dixon France

Parc Des Mardelles 44, rue Maurice de Broglie Bât A 15

93600 Aulnay-Sous-Bois

France

Tel: +33 171 84 10 16

Email: sales@dixonfrance.fr

Dixon Russia

17A Aleksandrovskoy Fermi Prospekt

192174

Saint Petersburg

Russia

Tel: +7 (812) 677 54 47

Email: info@dixonrussia.ru

Dixon Middle East

Executive Suite,

PO Box 121599,

Saif Zone-Sharjah,

United Arab Emirates Tel: +97 150 636 7399

Email: enquiries@dixonme.com

Dixon Worldwide

Dixon Valve & Coupling Co

800 High Street Chestertown MD 21620 USA

Tel: +1 410 778 2000 Email: sales@dixonvalve.com

Dixon Asia Pacific

PO Box 2491 Regency Park SA 5942 Australia

Tel: +61 8 8202 6000

Email: enquiries@dixonvalve.com.au

Dixon Shanghai

Room 801-803 No.3553 North Zhongshan Rd Putuo District

Shanghai, China Tel: +86 21 6173 7998

Email: enquiries@dixonvalve.com.cn

Dixon India

90, Virwani Industrial Estate, Western Express Highway,

Goregaon East,

Mumbai - 400 063, India

Tel: +91-22-61949494 / 29271152 Email: salesindia@dixonvalve.com.au

Dixon Group Europe Limited

Dixon House, 350 Leach Place, Walton Summit Centre, Preston PR5 8AS, UK.

Telephone: +44 (0)1772 323529 Fax: +44 (0)1772 314664 Email: sales@dixoneurope.co.uk

www.dixoneurope.co.uk / www.dixoneurope.eu

Stay connected with Dixon on or You Tube





www.youtube.com/user/DixonValve







Customer Service: +44 (0)1772 323529 Email: sales@dixoneurope.co.uk