



HSG-Series Sight Glass

Engineered Product Reference Guide

dixonvalve.com Customer Service 800.789.1718



HSG-Series Sanitary Sight Glass



Used in sanitary processes to view fluids.

This 3A certified sight glass is clean-in-place.

They are found in the food processing, beverage, dairy, personal care, winery, brewery, pet product, and industrial markets.

Sizes

• 1/2" to 6"

Features

- · Easy to assemble and disassemble
- Patented single clamp construction

Specifications

- Materials of construction technical data:
 - product contact metal components: 316 stainless steel
 - non product contact metal components: CF8
- Product contact seal components:
 - EPDM and FKM: single pin clamp style sizes 1" to 6"
 - PTFE: bolted clamp style sizes 1/2" to 6"
- Surface finish technical data:
 - product contact metal components: Ra≤32
 - other finishes available upon request

Maximum Line Pressure and Product Temperature

Size	Pressure at 70°F (21°C)	Pressure at 200°F (93°C)
1/2"	500	300
3/4"	500	300
1"	500	300
1-1/2"	450	250
2"	400	200
2-1/2"	350	175
3"	250	125
4"	80	40
6"	50	25

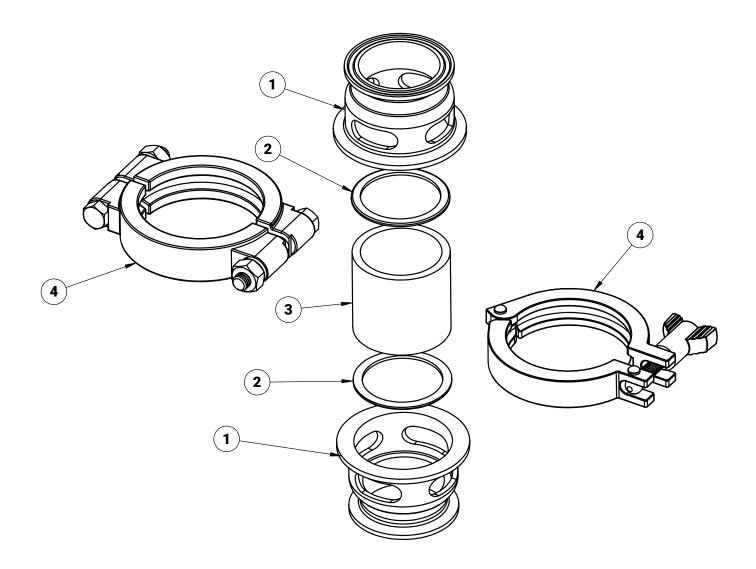


Dixon HSG-Series 3A Sight G Part Number Key	Series	Elastomers	Size	Body One Connection	Body Two Connection	Surface Finish	
Example: HSGE100CCA		HSG	E	100	С	С	Α
Elastomer	Code						
EPDM (1" - 6") single pin clamp	E	◄					
FKM (1" - 6") single pin clamp	V						
PTFE (1/2" - 6") bolted clamp	Р						
Size	Code						
1/2" (only available in PTFE)	050						
3/4" (only available in PTFE)	075						
1"	100	•					
1-1/2"	150						
2"	200						
2-1/2"	250						
3"	300						
4"	400						
6"	600						
Body One Connection	Code						
Clamp (standard)	С	◄					
Weld	В						
Female I-Line	F						
Male I-Line	М						
Threaded Bevel	Т						
Plain Bevel with Nut	Р						
Q-Line	Q						
Body Two Connection	Code						
Clamp (standard)	С	•					
Weld	В						
Female I-Line	F						
Male I-Line	М						
Threaded Bevel	Т						
Plain Bevel with Nut	Р						
Q-Line	Q						
Surface Finish	Code						
32 Ra (I.D. mechanical polish)	Α	•					
25 Ra (I.D. mechanical polish)	В						
20 Ra (I.D. mechanical polish)	С						
15 Ra (I.D. mechanical polish)	D						
10 Ra (I.D. mechanical polish)	E						

HSG-Series 3A Sight Glass - Part Number Key



HSG-Series Sight Glass - Bill of Materials

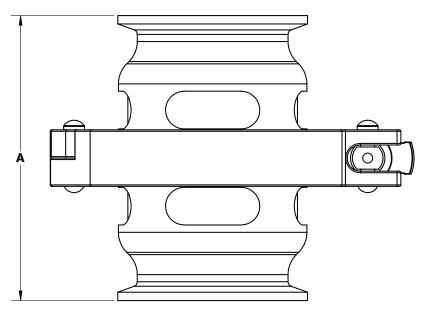


HSG-Series Sight Glass - Bill of Materials

Itom	HSG Size	Part #	Part # Description			Qty.		
item	H30 3120	Fall #	Description	Material	EPDM	FKM	PTFE	
	1/2"	HSG-B050CA						
	3/4"	HSG-B075CA						
	1"	HSG-B100CA						
	1-1/2"	HSG-B150CA			2	2	2	
1	2"	HSG-B200CA	body, tri-clamp	316L stainless steel				
	2-1/2"	HSG-B250CA						
	3"	HSG-B300CA						
	4"	HSG-B400CA						
	6"	HSG-B600CA						
	1/2"	HSG-RKP050	PTFE gasket kit (2 gaskets)	PTFE	-	-	1	
	3/4"	HSG-RKP075	PTFE gasket kit (2 gaskets)	PTFE	-	-	1	
		40IE100	I-line gasket, 3/32" thick	EPDM	2	-	-	
	1″	40IV100	-	FKM	-	2	-	
		HSG-RKP100	PTFE gasket kit (2 gaskets)	PTFE	-	-	1	
		40IE150	I-line gasket, 3/32" thick	EPDM	2	-	-	
	1-1/2"	40IV150		FKM	-	2	-	
		HSG-RKP150	PTFE gasket kit (2 gaskets)	PTFE	-	-	1	
		40IE200	I-line gasket, 3/32" thick	EPDM	2	-	-	
	2"	40IV200	-	FKM	-	2	-	
		HSG-RKP200	PTFE gasket kit (2 gaskets)	PTFE	-	-	1	
2		40IE250	I-line gasket, 3/32" thick	EPDM	2	-	-	
	2-1/2"	40IV250		FKM	-	2	-	
		HSG-RKP250	PTFE gasket kit (2 gaskets)	PTFE	-	-	1	
		40IE300	I-line gasket, 3/32" thick	EPDM	2	-	-	
	3"	40IV300	<u> </u>	FKM	-	2	-	
		HSG-RKP300	PTFE gasket kit (2 gaskets)	PTFE	-	-	1	
		40IE400	I-line gasket, 3/32" thick	EPDM	2	-	-	
	4"	40IV400	-	FKM	-	2	-	
		HSG-RKP400	PTFE gasket kit (2 gaskets)	PTFE	-	-	1	
		40IE600	I-line gasket, 3/32" thick	EPDM	2	-	-	
	6"	40IV600	-	FKM	-	2	-	
		HSG-RKP600	PTFE gasket kit (2 gaskets)	PTFE	-	-	1	
	1/2"	HSG-POLY-050						
	3/4"	HSG-POLY-075			1	1	1	
	1"	HSG-POLY-100		Polycarbonate				
	1-1/2"	HSG-POLY-150						
3	2"	HSG-POLY-200	insert					
	2-1/2"	HSG-POLY-250						
	3"	HSG-POLY-300						
	4"	HSG-POLY-400						
	6"	HSG-POLY-600						
	1/2"	13MHP100-150	bolted clamp	CF8	-	-	1	
	3/4"	13MHP100-150	bolted clamp	CF8	-	-	1	
	1"	13MHHM100-150SN	single pin clamp	CF8	1	1	-	
		13MHP100-150	bolted clamp	010	-	-	1	
4	1-1/2"	13MHHM200SN	single pin clamp	CF8	1	1	-	
	1 1/2	13MHP200	bolted clamp	010	-	-	1	
	2"	13MHHM250SN	single pin clamp	CF8	1	1	-	
	-	13MHP250	bolted clamp		-	-	1	
-	2-1/2"	13MHHM300SN	single pin clamp	CF8	1	1	-	
	21/2	13MHP300	bolted clamp	010	-	-	1	
	3"	13MHHV300	single pin clamp	CF8	1	1	-	
	5	13MHPV300	bolted clamp	000	-	-	1	
	4"	13MHHV400	single pin clamp	CF8	1	1	-	
	4	14MHPV400	bolted clamp	UF0	-	-	1	
	6"	13MHHM800SN	single pin clamp	CF8	1	1	-	
		13MHP800	bolted clamp	UFO	-	-	1	

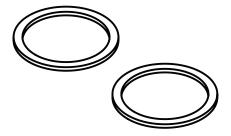


HSG-Series Sight Glass - Dimensions



Size	Α
1/2"	3.8"
3/4"	3.8"
]"	3.8"
1-1/2"	3.8"
2"	3.8"
2-1/2"	3.8"
3"	3.8"
4"	3.8"
6"	6.0"

HSG-Series Sight Glass - Repair Kits



Seal Material	Size	Part #	Seal Material	Size	Part #	Seal Material	Size	Part #
PTFE	1/2"	HSG-RKP050	EPDM	1/2"	-	FKM	1/2"	-
	3/4"	HSG-RKP075		3/4"	-		3/4"	-
	1"	HSG-RKP100		1"	HSG-RKE100		1"	HSG-RKV100
	1-1/2"	HSG-RKP150		1-1/2"	HSG-RKE150		1-1/2"	HSG-RKV150
	2"	HSG-RKP200		2"	HSG-RKE200		2"	HSG-RKV200
	2-1/2"	HSG-RKP250		2-1/2"	HSG-RKE250		2-1/2"	HSG-RKV250
	3"	HSG-RKP300		3"	HSG-RKE300		3"	HSG-RKV300
	4"	HSG-RKP400		4"	HSG-RKE400		4"	HSG-RKV400
	6"	HSG-RKP600		6"	HSG-RKE600		6"	HSG-RKV600

Notes

Limited Warranty

DIXON VALVE AND COUPLING COMPANY, LLC (herein called "Dixon") warrants the products described herein and manufactured by Dixon to be free from defects in material and workmanship for a period of one (1) year from date of shipment by Dixon under normal use and service. Its sole obligation under this warranty being limited to repairing or replacing, as hereinafter provided, at its option any product found to Dixon's satisfaction to be defective upon examination by it, provided that such product shall be returned for inspection to Dixon's factory within three (3) months after discovery of the defect. The repair or replacement of defective products will be made without charge for parts or labor. This warranty shall not apply to: (a) parts or products not manufactured by Dixon, the warranty of such items being limited to the actual warranty extended to Dixon by its supplier; (b) any product that has been subject to abuse, negligence, accident, or misapplication; (c) any product altered or repaired by others than Dixon; and (d) to normal maintenance services and the replacement of service items (such as washers, gaskets, and lubricants) made in connection with such services. To the extent permitted by law, this limited warranty shall extend only to the buyer and any other person reasonably expected to use or consume the goods who is injured in person by any breach of the warranty. No action may be brought against Dixon for an alleged breach of warranty unless such action is instituted within one (1) year from the date the cause of action accrues. This limited warranty shall be construed and enforced to the fullest extent allowable by applicable law.

Other than the obligation of Dixon set forth herein, Dixon disclaims all warranties, express or implied, including but not limited to any implied warranties of merchantability or fitness for a particular purpose, and any other obligation or liability. The foregoing constitutes Dixon's sole obligation with respect to damages, whether direct, incidental, or consequential, resulting from the use or performance of the product.

Some products and sizes may be discontinued when stock is depleted or may require a minimum quantity for ordering.

About This Catalog and Our Products

This catalog is intended as a product offering. It is not a user or technical manual. Information in this catalog is subject to change without notice. We may modify product design and specification without notice and without any obligation to modify or substitute products previously purchased. All users and distributors of products sold through this catalog are strongly encouraged to contact Dixon with questions on use, compatibilities, coupling procedures, and life of product. Our full-time engineering and test staff are always available to recommend uses and to assist distributors and users with questions.



Safety



Safety logos, which appear throughout our catalog, are used as a reminder that the user should carefully review for the appropriateness of the product for the media, application, and environment in which it will be used.

NOTE: Because of the health hazards associated with contamination and lead content in drinking water systems, Dixon couplings, unless otherwise specifically approved, are not recommended for potable water service and should not be used in applications where drinking water will contact the wetted surfaces of the coupling.

All Dixon products are shipped in cartons with the following warning:

"WARNING: This product contains lead, a chemical known to the State of California to cause cancer and birth defects or other reproductive harm."

Trademarks

Delrin[®] and Zytel[®] are registered trademarks of E.I. DuPont Nemours and Company.

Kalrez[®] is a registered trademark of DuPont Dow Elastomers.

All other trademarks appearing in the Dixon illustrated price list are the property of their respective owners.

Copyright

Copyright © 2022 by Dixon Valve and Coupling, LLC

All rights reserved. This book is copyrighted material. Use, reproduction or copying of it by anyone other than Dixon[®] is strictly forbidden without its express written consent.

NOTE: Reasonable care has been taken in preparing this catalog. Dixon Valve & Coupling Company, LLC reserves the right to make corrections.





Dixon Sanitary

N25 W23040 Paul Road, Pewaukee, WI 53072 Phone: 800.789.1718 Fax: 800.789.4046 Email: sanitarysales@dixonvalve.com dixonvalve.com



© 2023 DVCC

Printed in the USA

DSEPRG2023_HSG